Audit Probability Versus Effectiveness: The Beckerian Approach Revisited

Matthew D. Rablen^{*} Brunel University

May 2012

Abstract

The Beckerian approach to tax compliance examines how a tax authority can maximize social welfare by trading-off audit probability against the fine rate on undeclared tax. This paper offers an alternative examination of the privately optimal behavior of a tax authority tasked by government to maximize expected revenue. The tax authority is able to trade-off audit probability against audit effectiveness, but takes the fine rate as fixed in the short run. I find that the tax authority's privately optimal audit strategy does not maximize voluntary compliance, and that voluntary compliance is non-monotonic as a function of the tax authority's budget. Last, the tax authority's privately optimal effective fine rate on undeclared tax does not exceed two at interior optima.

JEL Classification: H26; D81; D63

Keywords: Tax evasion, Tax compliance, Audit probability, Audit effectiveness, Revenue maximization, Probability weighting, Taxpayer uncertainty

^{*}Department of Economics and Finance, Brunel University, Uxbridge, UB8 3PH. E-mail: matthew.rablen@brunel.ac.uk.

I thank Gareth Myles, Alessandro Santoro, two anonymous referees; participants at the 2010 IIPF Congress (Uppsala), LAGV 10 (Marseille), Shadow Economy International Conference (Münster), International Conference on Taxation Analysis and Research (London), and PET 12 (Taipei); and seminar participants at Brunel University for their comments.

1 Introduction

The economics of tax compliance has at its foundations the seminal analysis of Becker (1968) on optimal law enforcement: the influential portfolio model of tax compliance (Allingham and Sandmo, 1972; Christiansen, 1980; Srinivasan, 1973; Yitzhaki, 1974) can be seen as little more than a specific application of Becker's more general analysis.

The Beckerian approach considers the socially optimal enforcement strategy in respect of the trade-off between the fine rate and the probability of detection. As applied to tax compliance, a key insight is that a government concerned with maximizing the expected utility of a representative citizen should set the fine rate on evaded tax as high as possible, and the audit probability as low as possible: a result Kolm (1973) terms "hang 'em with probability zero".¹ However, with fine rates for tax evasion not exceeding two in the US and UK, the policy relevance of this result has been widely questioned (e.g., Dhami and al-Nowaihi, 2006).

The analysis here differs from Becker's approach in two important respects. First, whereas Becker considers the *socially* optimal enforcement strategy, I consider the tax authority's *privately* optimal enforcement strategy for a given objective function set by government. In this sense, there is no presumption that the equilibrium of the model is socially efficient. The second difference is that, whereas the Beckerian framework focuses on the trade-off between audit probability and the fine rate, I focus on the trade-off between audit probability and audit effectiveness (the proportion of non-compliance that an audit detects). I argue that this trade-off is of greater practical significance to the work of tax authorities, as their ability to set fine rates is much more limited than is typically recognized in the literature (Slemrod, 2007).

¹Subsequent literature analyzing this trade-off includes Stern (1978) and Polinsky and Shavell (1979).

Audit effectiveness has, to date, received little attention to in the literature. The standard portfolio model, for instance, assumes that the tax authority is able to perform audits that are fully effective. The few studies that do allow for imperfect audit effectiveness include Alm (1988), Alm and McKee (2006), Reinganum and Wilde (1986) and Snow and Warren (2005a,b). None of these studies, however, investigates the trade-off between audit effectiveness and audit probability. Reinganum and Wilde (1986) assume that audits are either fully effective or fully ineffective. However, it seems realistic to allow for audits to be partially effective. Also, their approach implies that, if taxpayers are able to compute compound lotteries correctly, the compliance effect of a change in audit effectiveness is the same as the effect of an equivalent change in audit probability (Alm and McKee, 2006). I therefore adopt the approach of Snow and Warren (2005a,b), who allow audits to detect a proportion $q \in [0,1]$ of undeclared income. With this approach, audit effectiveness enters taxpayer utility differently to audit probability, making the compliance effects of these two parameters distinct.

Similar to the model of Reinganum and Wilde (1985), I model the strategic interaction between taxpayers and the tax authority in a principal-agent setting where the tax authority (principal) commits to an audit strategy, then taxpayers (agents) maximize expected utility, taking as given the choice of the tax authority. However, income – a random variable in Reinganum and Wilde (1985) – is, in my model, an exogenous variable, equal across taxpayers. This simplification implies that random auditing is weakly optimal, so moving the focus of the model away from the problem of optimal audit selection towards the problem of setting a common audit probability, given the reaction function of taxpayers and the trade-off between audit probability and effectiveness. By contrast, when taxpayers differ in income, Reinganum and Wilde (1985) show that there exist audit strategies which condition on taxpayers' reported incomes (such as a cutoff rule) that may dominate a random audit strategy.

Although I shall argue that my approach is consistent with that of Becker, I nevertheless demonstrate that it gives rise to a number of descriptively important differences in prediction. First, the expected-revenue maximizing audit strategy does not maximize voluntary compliance. Instead, the optimal audit probability exceeds that consistent with the maximization of compliance such that, in equilibrium, a marginal increase in the probability of audit reduces declared income. Second, although the tax authority still has an incentive to raise the fine rate if it is able, Becker's "hang 'em with probability zero" equilibrium does not emerge. Rather, at all interior solutions of the model, the optimal 'effective' fine rate on undeclared tax does not exceed two. Third, compliance is non-monotonic in the tax authority's budget.

As extensions to the basic model I investigate the implications for my results if taxpayers exhibit probability weighting of the form supposed by prospect theory (Kahneman and Tversky, 1979; Tversky and Kahneman, 1992), and if taxpayers are uncertain as to the true audit probability or effectiveness.

The plan of the paper is as follows: Section 2 motivates the main aspects of my approach, while Section 3 outlines a model of taxpayers' compliance decision, and the tax authority's optimal audit strategy. Section 4 analyzes the main results, and Section 5 provides some extensions. Section 6 concludes.

2 Modelling the Tax Authority

In order to model the tax authority, it is necessary to specify its objective function. This is, in practice, determined by negotiation between tax authorities and government. From a law enforcement perspective, the relevant objective would be to maximize voluntary compliance. However politicians may have an instrumental concern for maximizing expected revenue (which comprises receipts and penalties from audit activity, in addition to voluntary compliance). Consistent with the latter interpretation, the British tax authority is committed to a legal obligation to maximize expected revenue (Ratto, Thomas and Ulph, forthcoming).² The literature on optimal audit rules (e.g. Graetz et al., 1986; Reinganum and Wilde, 1985, 1986) also takes expected revenue to be the tax authority's objective function. Accordingly, in what follows I assume the remit of the tax authority is to maximize expected revenue.

Although fiscal policy, the tax authority budget, and the fine rate on noncompliance, are all endogenous at the level of government, I treat these as exogenous to the tax authority. In government, responsibility for the collection of taxes is usually decoupled from the setting of fiscal policy – the former being considered an operational matter, the latter one of policy. For instance, in the US, responsibility for the collection of taxes resides with an operational bureau of the Department of the Treasury, the Internal Revenue Service (IRS), whereas responsibility for fiscal policy lies on the policy side of the Department – the Office of Tax Policy.³

Tax authorities must also negotiate a budget with government. Budget settlements occur only periodically, so, in the short run, tax authorities operate on a pre-determined budget.⁴ Fine rates usually require costly legislation to change, and are, in most countries, heavily constrained by the desire for punishments to be proportionate to the perceived seriousness of the crime. For instance, Kirchler et al. (2003) find socially positive attitudes towards tax avoidance among students, fiscal officers and small business owners in Austria, suggesting that some types of non-compliance are, in some countries,

²Although the best characterization of the IRS is less clear, Plumley and Steuerle (2004) state that IRS "enforcement programs have traditionally pursued the objective of maximizing the revenue that they produce from the taxpayers whom they contact, subject to their budget constraint."

³This structure is mirrored in the UK between H.M. Treasury and its collection agency, H.M. Revenue and Customs (HMRC).

⁴As I treat the tax authority's budget as fixed, the concern of the paper is not, therefore, how the tax authority's budget compares with any putative social optimum (see Slemrod and Yitzhaki, 1987), but on how the tax authority chooses to spend its budget.

socially acceptable.

The tool most readily available to tax authorities is therefore the legal right to perform audits. For a given audit technology, I characterize the tax authority's audit strategy by the pair (p, q) where p is audit probability and qis audit effectiveness. The tax authority can be modelled as choosing either p or q, as for a given choice of one, the other is determined endogenously by the budget constraint: the tax authority therefore faces a trade-off between the number of audits it performs, and the effectiveness of each audit.

3 A Model

3.1 Preliminaries

There are *n* taxpayers, each with an exogenous taxable income y (which is known by the taxpayer but not by the tax authority). The government levies a proportional income tax at marginal rate θ on declared income x. A proportion p of taxpayers are randomly selected for audit each year and, when performed, an audit detects a proportion q of the true level of undeclared tax. Following Yitzhaki (1974), taxpayers face a fine at rate f > 1 on all detected undeclared tax. The 'effective' fine rate is therefore given by qf.

The timing of the model is as follows: in the first stage, the tax authority publicly pre-commits to a pair (p,q), and in the second stage, taxpayers choose an optimal level of declared income, taking as given the tax-authority's choice of (p,q).

3.2 Taxpayers' Problem

Taxpayers are assumed to act as if they maximize expected utility, where utility, $U[\cdot]$, satisfies the following properties:

A1. U[x] is continuous and twice differentiable for all $x \ge 0$.

A2. U'[x] > 0 and U''[x] < 0. A3. $A[x] \equiv -U''[x]/U'[x]$ is decreasing in x.

Assumption A1 is a standard technical assumption. Assumption A2 implies that taxpayers are risk averse. Following Arrow (1965) and Allingham and Sandmo (1972), assumption A3 is decreasing absolute risk aversion (DARA). Taxpayers choose x, taking fiscal policy and the tax authority's audit strategy as given, yielding the problem

$$\max_{x} E\left[U\right] = (1-p) U\left[y - \theta x\right] + p U\left[y - \theta x - q f \theta \left(y - x\right)\right].$$
(1)

For notational convenience I define

$$W_g \equiv y - \theta x;$$
 $W_b \equiv W_g - qf\theta (y - x);$

then differentiating expected utility in (1) with respect to x gives

$$\frac{\partial E\left[U\right]}{\partial x} \equiv T\left[x,p\right] = \theta\left\{p\left(qf-1\right)U'\left[W_b\right] - (1-p)U'\left[W_g\right]\right\}.$$
 (2)

The first order condition for an interior maximum of (1) is therefore $T[x^*, p] = 0$, which implicitly defines a function $x^*[p, qf]$ that maps taxpayers' optimal income declaration as a function of the audit probability and the effective fine rate. The second derivative of expected utility is denoted by $\partial^2 E[U] / (\partial x)^2 \equiv D[x, p]$. The second order condition, D < 0, is satisfied by the assumption of strict concavity of the utility function. The conditions for the existence of an interior maximum are

$$\frac{U'[y]}{U'[y(1-qf\theta)]} < \frac{p(qf-1)}{1-p} < 1.$$
(3)

The first condition in (3) requires as a necessary condition that qf > 1, for if qf < 1 non-compliance pays even in the audit state. The second condition in (3) requires that pqf < 1, which is the standard condition that the tax gamble must be better than fair.

3.3 Audit Effectiveness

I assume that audit effectiveness is a function of the labor expended, q = h[L], where $h[\cdot]$ has the following properties:

- A4. h[L] is continuous and twice differentiable for all $L \ge 0$.
- A5. h[0] = 0 and $\lim_{L \uparrow \infty} h[L] = 1$.
- A6. $h'[\cdot] > 0.$
- A7. $h''[\cdot] < 0.$

Assumption A4 is a standard technical assumption. Assumption A5 is the idea that if the tax authority does not expend any resource on an audit, it will not detect any non-compliance, but a very resource-intensive audit can ultimately detect all non-compliance. Assumption A6 is that audit effectiveness increases as a function of labor. Last, assumption A7 is that audit effectiveness exhibits diminishing returns to labor. Diminishing returns in this context can arise as, unlike many other types of crime, non-compliance takes a great many shapes and forms, each of which differs according to the ease with which it can be detected. The most readily detectable forms of non-compliance may be exposed relatively cheaply, but it becomes increasingly labor consuming to detect further instances of non-compliance.

3.4 Tax Authority's Problem

Let $k \in [0, n]$ be the number of audits performed by the tax authority. For a fixed budget allocation b, and normalizing the price of labor to $p_L = 1$, the budget constraint of the tax authority is given by $kL \leq b$, which implies an audit probability $p \equiv k/n$. When the tax authority's budget constraint is binding it holds that $q = h[L] = h[\tau/p]$, where $\tau \equiv b/n$ is the percapita budget of the tax authority. The inverse relationship between p and q makes clear the trade-off in audit strategy between audit probability and effectiveness. I am now able to bring together the budget constraint $q = h [\tau/p]$ and the taxpayer behavioral function $x^*[p,qf]$ to define a function $X[p,f] \equiv x^*[p,h[\tau/p]f]$ that describes the compliance behavior of taxpayers, taking explicit account of the endogeneity of the effective fine rate.

The problem facing the tax authority is to choose the audit probability so as to maximize expected revenue, subject to its budget constraint and its understanding of the behavioral response of taxpayers (as summarized by taxpayers' first order condition). Expected revenue is composed of that generated directly in fines from non-compliance detected at audit (direct effect), and that arising indirectly from voluntary compliance induced by the threat of audit (indirect effect), giving:

$$\max_{p} E\left[R\right] = n\left\{\theta X\left[p,f\right] + ph\left[\tau/p\right]f\theta\left(y - X\left[p,f\right]\right)\right\}.$$
(4)

Differentiating E[R] in (4) with respect to p gives:

$$\frac{\partial E\left[R\right]}{\partial p} \equiv G\left[X,p\right] = n\left\{ \left(W_g - W_b\right)\left(1 - e_q\right) + \theta \frac{\partial X\left[p,f\right]}{\partial p}\left(1 - ph\left[\tau/p\right]f\right)\right\},\tag{5}$$

where, from (2),

$$\frac{\partial X[p,f]}{\partial p} = -\frac{\theta}{D} \left\{ \begin{array}{l} U'[W_g] - U'[W_b] \left\{ 1 - fh[\tau/p](1 - e_q) \right\} \\ +e_q \left(h[\tau/p] f - 1 \right) \left(W_g - W_b \right) U''[W_b] \end{array} \right\}, \quad (6)$$

and $e_q[L] \equiv Lh'[L]/h[L] \in (0,1)$ is the elasticity of audit effectiveness with respect to labor.

The tax authority's first order condition for an interior maximum is therefore $G[X^*, p] = 0$, which implicitly defines a function $X^*[p, f]$ that maps taxpayers' optimal income declaration given the fine rate and the tax authority's optimal choice of audit probability. It is instructive to explore the region of

 τ that generates interior optima for compliance. In particular, there exist $(\underline{\tau}, \overline{\tau})$ such that taxpayers' optimal income declaration can be written as:

$$X^*[p,f;\tau] \begin{cases} = 0 & \tau \leq \underline{\tau}, \\ \in (0,y) & \tau \in (\underline{\tau},\overline{\tau}), \\ = y & \tau \geq \overline{\tau}, \end{cases}$$

where $(\underline{\tau}, \overline{\tau})$ are the unique solutions to

$$\frac{U'[y]}{U'[y(1-h[\underline{\tau}/p[\underline{\tau}]]f\theta)]} = \frac{p[\underline{\tau}](h[\underline{\tau}/p[\underline{\tau}]]f-1)}{1-p[\underline{\tau}]}; \qquad h[\overline{\tau}]f = 1.$$
(7)

The expression for $\overline{\tau}$ derives from the full-compliance outcome (pqf = 1), which is always the equilibrium of the model if it is feasible. As $ph[\tau/p]$ is increasing in p, pqf = 1 is achieved at least cost by setting p = 1, from which the result follows. The expression for $\underline{\tau}$ is simply the first inequality in (3).

So far as I know, there are no tax authorities so lavishly funded as to have eliminated non-compliance, nor any so impoverished as to be unable to enforce any positive level of compliance. Therefore, were the model calibrated empirically, I would expect observed values of τ to be consistent with an interior solution for compliance. This point is of importance in what follows, as the analysis makes strong predictions for all equilibria with an interior solution for compliance.

The problem in (4) is not a standard concave maximization problem: the objective function is convex and the constraint function is neither globally concave nor convex (Figure 1). I am nevertheless able to state my first Proposition, establishing the existence of a unique optimal choice of p by the tax authority (all proofs being in the Appendix):

Proposition 1 For $\tau \in (\underline{\tau}, \overline{\tau})$ there exists a unique $p \in (0, 1)$ such that $G[X^*, p; \tau] = 0$ and $X^*[p, f; \tau] \in (0, y)$.

The proof of existence establishes that G[X, p] switches sign on a sub-interval of (0, 1) which guarantees the result by continuity. The proof of uniqueness is complicated by the fact that X[p, f] is convex for p close to zero, and concave thereafter. As, however, X[p, f] is always increasing on the convex interval, this feature of the model does not generate multiple equilibria. The possibility of the objective and constraint functions coinciding, except at a single point, on the concave interval is ruled out by consideration of the roots of each function at x = 0.

If the tax authority's budget does not lie on the interval $[\underline{\tau}, \overline{\tau}]$, then taxpayers are at a corner solution, and the properties of the equilibrium are as follows:

Proposition 2 If

i) $\tau \leq \underline{\tau}$ the equilibrium satisfies $p = 1, q = h[\tau], x = 0;$ ii) $\tau \geq \overline{\tau}$ the equilibrium satisfies $ph[\tau/p] f = 1, x = y.$

In part (i) of the Proposition, the tax authority is insufficiently resourced to generate a positive indirect effect, so seeks solely to maximize the direct effect. This is achieved by maximizing the value of $ph[\tau/p]$, which implies p = 1. By contrast, in part (ii), the indirect effect is maximal, and the direct effect is zero.

4 Analysis

In this section, I characterize interior solutions of the model in order to contrast the properties of the taxpayer behavioral function $x^*[p,qf]$, which are those of the standard portfolio model, with the properties of $X^*[p,f]$.

4.1 Compliance

A well-known prediction of the standard model is that an increase in audit probability increases compliance, i.e. $\partial x^* [p, qf] / \partial p > 0$. However, the ceteris paribus condition under which qf is held constant implicitly presupposes an accompanying increase in the tax authority's budget. Under the extension to balanced-budget analysis I obtain the following Proposition:

Proposition 3 At all interior equilibria an increase in audit probability decreases compliance: $\frac{\partial X^*[p,f]}{\partial p} < 0.$

Proposition 3 follows immediately from the tax authority's first order condition in (5). The first term in (5) is the marginal change in the direct effect from an increase in p, while the second term captures the marginal change in the indirect effect. The former effect is always positive, while the latter takes the sign of $\partial X [p, f] / \partial p$. For $\partial X [p, f] / \partial p > 0$ both the indirect and direct effect are increasing in p, so $\partial X [p, f] / \partial p > 0$ is never optimal. By similar reasoning, $\partial X [p, f] / \partial p = 0$ (the compliance maximizing choice of p), is never optimal. Instead, the optimal audit probability must be such that $\partial X [p, f] / \partial p < 0$. At the optimal audit probability the marginal increase in the direct effect is fully offset by the marginal decrease in the indirect effect, so not only is the indirect effect negative at an interior optimum, it is also strong enough to offset the direct effect.

An implication of Proposition 3 is that audit probability is optimally set *higher* than the compliance maximizing level, and audit effectiveness is set *lower* than the compliance maximizing level. This suggests a tension between the role of the tax authority as a law enforcer (as envisaged by Becker), and as a revenue raiser: to maximize expected revenue the tax authority finds it optimal to tolerate a degree of non-compliance that it could, if it chose, prevent.

The Proposition relies both on the assumptions that the tax authority maximizes expected revenue and that audit effectiveness is endogenous. First, were the tax authority assumed to maximize compliance, then $\partial X[p, f] / \partial p =$ 0 would, by assumption, define the optimal choice of p. Second, if audit effectiveness were to be assumed exogenous, which is equivalent to setting $e_q = 0$, there would be no trade-off between audit probability and effectiveness and the standard result of the Beckerian framework would re-emerge: $\partial X[p, f] / \partial p = \partial x^* [p, qf] / \partial p > 0.$

4.2 Effective Fine Rate

As a straightforward application of the envelope theorem, it can be shown that expected revenue is a (weakly) increasing function of f (and strictly increasing for $\tau < \overline{\tau}$). As such, the model retains the basic insight behind Becker's "hang 'em with probability zero" equilibrium: unless equilibrium non-compliance is already zero, if the tax authority is able to increase f, it has the incentive to do so.

However, in the present model, the tax authority is not able to choose f, but is able to choose the effective fine rate, qf, through its choice of q. What this approach reveals is that, even were the tax authority able to convince the relevant legislatures to approve a high f, it would in turn be optimal for the tax authority to reduce q (and increase p), such that the effective fine rate turns out to be bounded at all interior equilibria.

Proposition 4 At all interior equilibria the effective fine rate on undetected tax satisfies qf < 2.

Some intuition for Proposition 4 lies in the observation that the equilibrium qf is not monotonically increasing as a function of f. To see this, first note that, analogous to $(\underline{\tau}, \overline{\tau})$, there exist $(\underline{f}, \overline{f})$, which denote the upper and lower bounds of f consistent with an interior equilibria for compliance. Then:

$$qf \begin{cases} \leq 1 & f \leq \underline{f}; \\ > 1 & f \in (\underline{f}, \overline{f}); \\ = 1 & f \geq \overline{f}. \end{cases}$$
(8)

For $f \leq \underline{f}$, we have p = 1 from Proposition 2, in which case to have T[x, p] < 0 in (2) requires qf < 1. For $f \in (\underline{f}, \overline{f})$ the condition in (8) is implied by

the interior conditions for compliance in (3). For $f = \overline{f}$, that qf = 1 is immediate from (7) as $p = pq\overline{f} = 1$.

The above arguments demonstrate that qf is increasing in f as $f \downarrow \underline{f}$, but decreasing as $f \uparrow \overline{f}$, so qf attains a local maximum on the interval $f \in (\underline{f}, \overline{f})$. The proof of Proposition 4 demonstrates that all such interior equilibria satisfy $qf \in (1, \min[p^{-1}, (1-p)^{-1}])$, which is a sub-interval of (1, 2) for $p \in (0, 1)$. The non-monotonicity of qf reflects the balanced budget tradeoff between audit probability and the effective fine rate: for a fixed f, an increase in qf requires a compensating reduction in p. Because q is subject to diminishing returns, it follows that raising the effective fine rate indefinitely is not optimal.

A bounded effective fine rate therefore emerges as the optimal choice of the tax authority, rather than being artificially imposed. The result fits closely with empirical evidence: the Internal Revenue Code specifies f = 1.75 for fraudulent returns, while HMRC apply f = 2 for intentional non-compliance, both of which imply an effective fine rate of less than two (assuming q < 1).

4.3 Audit Expenditure

Suppose that the tax authority receives an exogenous increase in τ , either as a result of an increase in b, or a fall in n.

Proposition 5 As $\tau \uparrow \overline{\tau}$ it holds that:

 $\lim_{\tau\uparrow\bar{\tau}}\frac{\partial p}{\partial\tau}>0;\qquad \lim_{\tau\uparrow\bar{\tau}}\frac{\partial q}{\partial\tau}<0;\qquad \lim_{\tau\uparrow\bar{\tau}}\frac{\partial X^*[p,f]}{\partial\tau}<0.$

Simple intuition for the comparative static result for audit probability is as follows. I have from (7) that $p|_{\tau=\overline{\tau}} = 1$, but interior optima satisfy pqf < 1and qf > 1, which together imply p < 1/qf < 1. Therefore audit probability must be increasing as $\tau \uparrow \overline{\tau}$. Similarly for q, I have from (7) that $q|_{\tau=\overline{\tau}} = 1/f$, but the interior conditions imply q > 1/f, so audit effectiveness must be decreasing as $\tau \uparrow \overline{\tau}$. Formally, a necessary and sufficient condition for these two results is that τ/p is decreasing in $\tau (\partial p/\partial \tau > p/\tau)$ as $\tau \uparrow \overline{\tau}$. The proof proceeds by contradiction to show that, if $\partial p/\partial \tau = p/\tau$ as $\tau \uparrow \overline{\tau}$, then the respective first order conditions for the taxpayer and the tax authority are not simultaneously satisfied.

Due to model complexity, the comparative static results for p and q are proved only local to $\tau = \overline{\tau}$. However, Figure 2 depicts the optimal audit regime for a simulation of the model with logarithmic utility, $U[y] = \ln y$, (which implies constant relative risk aversion) and exponential audit effectiveness, $h[L] = 1 - e^{-2L}$. For this simple specification of the model, and choosing reasonable values for the fine and tax rates (f = 1.5, $\theta = 0.3$), p and qrespond monotonically to τ over the whole interval $\tau \in [\underline{\tau}, \overline{\tau}]$.⁵ In these cases audit effectiveness is an inferior input in the 'production' of expected revenue.

The final result in Proposition 5 is that optimal compliance is non-monotonic in τ near $\tau = \overline{\tau}$ (Figure 3). Although optimal compliance is seen to fall in this region, nevertheless expected revenue continues to increase: the tax authority chooses to allow non-compliance to increase in response to an increase in τ , even though it could choose to allow it to decrease. Some intuition from the result is seen by rewriting expected revenue in (4) as

$$E[R] = n \left\{ \theta \left(1 - pqf \right) X[p, f] + pqf\theta y \right\}.$$
(9)

The first term in (9) is dependent on the level of compliance, while the second is independent of the level of compliance. Near $\tau = \overline{\tau}$ I have that $pqf \rightarrow 1$, so, from (9), the compliance-independent component accounts for an increasing proportion of total expected revenue. In the limit, the costs

⁵The level of income, y, can be chosen arbitrarily under constant relative risk aversion: the taxpayer's optimal compliance $(x^*[p,qf])$ is linear in income, so acts only as a scale parameter.

of lowering $X^*[p, f]$ become dominated by the gains from increasing the compliance-independent component of expected revenue.

5 Extensions

5.1 Probability Weighting

A prominent feature of descriptive accounts of decision-making under risk is that individuals tend to overweight unlikely outcomes and underweight likely outcomes, relative to their objective probabilities (Kahneman and Tversky, 1979; Neilson, 2003). Consistent with this idea, empirical studies of taxpayers' subjective beliefs about their audit probability suggest that many subjects overestimate this (low) probability (e.g. Alm et al., 1992; Scholz and Pinney, 1995). It is therefore of interest to examine how this consideration alters the analysis of the previous section.

Following the insights of Quiggin (1982), probability weighting is modelled by a transformation of the cumulative probability distribution according to a probability weighting function, w[p], on which I make the following assumptions. First, w[p] is continuous, differentiable on $p \in (0, 1)$, strictly increasing, and satisfies w[0] = 0 and w[1] = 1. Second, there exists a $p_f \in (0, 1)$ at which w[p] intersects the diagonal from above. Third, it is concave on an initial interval and convex beyond that (s-shaped).⁶ Denoting (x^*, p^*, q^*) as the (interior) equilibrium of the model of Section 3 (without probability weighting) and (x^w, p^w, q^w) as the equilibrium of the model with probability weighting, I then have the following Proposition:

Proposition 6 If taxpayers transform the objective audit probability according to w[p] then for $p^* \in (0, 1)$:

⁶The various functional forms for w[p] so far proposed in the literature (e.g. Rieger and Wang, 2006; Prelec, 1998; Tversky and Fox, 1994; Tversky and Kahneman, 1992) each satisfy these assumptions.

i) As $p^* \downarrow 0$ it holds that $p^w > p^*$; ii) If $p^* = p_f$ then $p^w < p^*$; iii) As $p^* \uparrow 1$ it holds that $p^w > p^*$.

Proposition 6 makes clear that probability weighting can either increase or decrease the optimal audit probability depending on the level of p^* . At extreme audit probabilities - including the most realistic case of p close to zero - the tax authority chooses a higher audit probability under probability weighting. However, in an interval around the fixed point at p_f , probability weighting lowers the tax authority's optimal choice of p. The explanation is that the optimal p depends both on the *level* of w[p] and its *slope*, w'[p]. When $w[\cdot]$ is overweighting there is an incentive to reduce p, as the bias in taxpayers' judgments is a substitute for the objective audit probability. However, when w'[p] > 1 there is an incentive to raise p, since w[p] increases faster than p. Close to $p^* = 0$ and $p^* = 1$, $w[p^*] \approx p^*$ and $w'[p^*] > 1$, so the slope effect dominates, and is positive. At the fixed point, however, $w'[p_f] < 1$, so the slope effect is negative.

5.2 Uncertainty

The previous section assumes that taxpayers know the tax authority's choice of (p, q). In practice, however, taxpayers typically face uncertainty over both of these parameters, as the choice is not normally announced.⁷ Let (\tilde{p}, \tilde{q}) be random variables describing taxpayers' uncertainty about (p, q), where I assume that taxpayers' expectations about (p, q) are rational in the sense that $E[\tilde{p}] = p$ and $E[\tilde{q}] = q$. Let (x^u, p^u, q^u) denote the equilibrium under uncertainty, then I have the following Proposition:

Proposition 7 Under p-uncertainty it holds that $p^u = p^*$ and $q^u = q^*$.

 $^{^7{\}rm There}$ may be sound theoretical grounds for maintaining secrecy (see, e.g., Alm, 1988; Snow and Warren, 2005a).

Proposition 7 demonstrates that the analysis of Section 4 is robust to taxpayer uncertainty over p. The result is a straightforward consequence of the linearity of taxpayers' expected utility in audit probability. Formally, suppose \tilde{p} is distributed according to $P[\varepsilon]$, then taxpayers' expected utility is

$$E[U] = U[W_g] \left(1 - \int \varepsilon \ dP[\varepsilon]\right) + U[W_b] \int \varepsilon \ dP[\varepsilon].$$

As rational expectations imply that $\int \varepsilon \ dP \left[\varepsilon\right] = p$, the tax authority's problem is therefore unchanged.

Turning to q-uncertainty, suppose \tilde{q} is distributed according to $Q[\varepsilon]$, then the taxpayers' first order condition in (2) becomes

$$\theta \int \left\{ p\left(\varepsilon f - 1\right) U'\left[W_b\left[\varepsilon\right]\right] - (1 - p) U'\left[W_g\left[\varepsilon\right]\right] \right\} \, dQ\left[\varepsilon\right] = 0,$$

and (6) becomes

$$\frac{\partial X^{u}[p,f]}{\partial p} = -\frac{\left\{\begin{array}{c}U'[W_{g}] + \int \left(\varepsilon f - 1 - qfe_{q}\right)U'[W_{b}[\varepsilon]\right] dQ[\varepsilon] \\ +e_{q}\left(W_{g} - W_{b}\right)\int \left(\varepsilon f - 1\right)U''[W_{b}[\varepsilon]\right] dQ[\varepsilon] \right\}}{\theta\left\{\left(1 - p\right)U''[W_{g}] + p\int \left(\varepsilon f - 1\right)^{2}U''[W_{b}[\varepsilon]\right] dQ[\varepsilon]\right\}}.$$
 (10)

How the tax authority's problem is affected by q-uncertainty is determined by whether the integrals in (10) are increasing or decreasing under a meanpreserving spread of $Q[\varepsilon]$, which depends on both the third and fourth derivatives of the utility function. In order to sign the fourth derivative of utility, a stronger assumption than DARA is required. I therefore introduce the concept of standard risk aversion (Kimball, 1993). Taxpayers are standard risk averse if their preferences satisfy DARA (A3) and decreasing absolute prudence (DAP).⁸ I then have a final Proposition.

⁸DAP requires that -U'''[x]/U''[x] is decreasing in x. For a more detailed interpretation of standard risk aversion, and its relationship to other related risk concepts, such as downside risk aversion (Menezes et al., 1980) and proper risk aversion (Pratt and Zeckhauser, 1987), see the working paper version of this paper (Rablen, 2012).

Proposition 8 If

- *i)* Taxpayers are standard risk averse;
- *ii)* Taxpayer beliefs satisfy

$$e_q \max\left[qf, \frac{1-p}{2p}\right] < qf - 1 < e_q\left(\frac{1-p}{p}\right);$$

then, under q-uncertainty, $p^u < p^*$ and $q^u > q^*$.

The proof of Proposition 8 proceeds by analyzing the second derivatives of the integrands in (10) at the equilibrium of the model. Under the restrictions of the Proposition, I am able to prove that $\partial X[p, f]/\partial p > \partial X^u[p, f]/\partial p$. As the tax authority operates on the downward sloping interval of X[p, f](Figure 1), to restore equilibrium it must raise p, from which the result follows. The restrictions in (*ii*) place limits on the dispersion of taxpayer beliefs around the true value of q. In particular, they require that taxpayers believe that the effective fine rate satisfies qf > 1. If taxpayers place sufficient probability weight on the possibility that qf < 1, then the relative magnitudes of p^u and p^* can be reversed.

6 Conclusion

The economics of tax compliance has developed as a special case of Becker's (1968) model of crime. However, the political economy considerations inherent in the enforcement of compliance imply that the tax authority is not a simple law enforcer, but also plays an economic role in raising government revenue. I therefore consider the private objective function of the tax authority to maximize expected revenue, rather than assuming the maximization of social welfare. Second, with fine rates severely constrained in practice, I instead analyze the trade-off between audit probability and effectiveness. Characterizing the tax authority in this way alters some of the predictions of the standard portfolio model in descriptively important ways. In particular, I show that at any interior equilibrium - the type that we observe empirically - the expected-revenue maximizing audit strategy does not maximize voluntary compliance, and that increases in the tax authority's budget can lead to a fall in voluntary compliance, while still increasing expected revenue. While not contradicting the intuition of Becker's "hang 'em with probability zero" equilibrium, the model nevertheless leads to the conclusion that the tax authority will choose to set an effective fine rate that does not exceed two - a prediction closely in line with observed practice.

In future research a key assumption one would like to relax is that of homogeneous taxpayers, which in turn might allow for an integration of the present approach with the literature on the design of audit selection rules. The model may also be used to develop policy implications for the optimal p-q ratio in the design of audit interventions. When the tax authority is well funded (high τ), Figure 2 suggests that it optimally performs more "lighttouch" audits, characterized by a high p and low q. For lower values of τ , performing fewer, more rigorous, audits becomes optimal.

References

ALLINGHAM, M. G. and A. SANDMO (1972) Income tax evasion: a theoretical analysis, *Journal of Public Economics* 1(3/4), 323-338.

ALM, J. (1988) Uncertain tax policies, individual behavior, and welfare, American Economic Review **78**(1), 237-245.

ALM, J., G. H. MCCLELLAND, and W. D. SCHULTZ (1992) Why do people pay taxes?, *Journal of Public Economics* **48**(1), 21-38.

ALM, J. and M. MCKEE (2006) Audit certainty, audit productivity, and taxpayer compliance, *National Tax Journal* **59**(4), 801-816.

ARROW, K. J. (1965) Aspects of a theory of risk bearing, Yrjo Jahnsson Lectures, Helsinki. Reprinted in Arrow, K. J. (1971) *Essays in the Theory of Risk Bearing*, Chicago: Markham.

BECKER, G. S. (1968) Crime and punishment: an economic approach, *Journal of Political Economy* **76**(2), 169-217.

CHRISTIANSEN, V. (1980) Two comments on tax evasion, *Journal of Public Economics* **13**(3), 389-393.

DHAMI, S. and A. AL-NOWAIHI (2006) Hang 'em with probability zero: why it does not work, Working paper 06/14, University of Leicester.

DUBIN, J. A., M. J. GRAETZ and L. L. WILDE (1990) The effect of audit rates on the federal individual income tax, 1977-1986, *National Tax Journal* **43**(4), 395-409.

GRAETZ, M. J., J. F. REINGANUM and L. L. WILDE (1986) The tax compliance game: toward an interactive theory of law enforcement, *Journal of Law, Economics, and Organization* 2(1), 1-32.

KAHNEMAN, D. and A. TVERSKY (1979) Prospect theory: an analysis of decision under risk, *Econometrica* 47(2), 263-292.

KIMBALL, M. S. (1993) Standard risk aversion, *Econometrica* **61**(3), 589-611.

KIRCHLER, E., B. MACIEJOVSKY and F. SCHNEIDER (2003) Everyday representations of tax avoidance, tax evasion, and tax flight: do legal differences matter?, *Journal of Economic Psychology* **24**(4), 535-553.

KOLM, S. -C. (1973) A note on optimum tax evasion, *Journal of Public Economics* **2**(3), 265-270.

MENEZES, C. F., C. GEISS and J. TRESSLER (1980) Increasing downside risk, *American Economic Review* **70**(5), 921-932.

NEILSON, W. S. (2003) Probability transformations in the study of behavior of study towards risk, *Synthese* **135**(2), 171-192.

PLUMLEY, A. H. and C. E. STEUERLE (2004) Ultimate objectives for the IRS: balancing revenue and service, in *The Crisis in Tax Administration*, H. J. Aaron, and J. Slemrod, eds., Washington DC: Brookings Institution Press.

POLINSKY, A. M. and S. SHAVELL (1979) The optimal trade-off between the probability and magnitude of fines, *American Economic Review* **69**(5), 880-891.

PRATT, J. W. and R. J. ZECKHAUSER (1987) Proper risk aversion, *Econometrica* **55**(1), 143-154.

PRELEC, D. (1998) The probability weighting function, *Econometrica* **66**(3), 497-527.

QUIGGIN, J. (1982) A theory of anticipated utility, *Journal of Economic Behavior and Organization* **3**(4), 323-343.

RABLEN, M. D. (2012) Audit probability versus effectiveness: the Beckerian approach revisited, Brunel University Economics and Finance Working Paper No. 12-04.

RATTO, M., R. THOMAS and D. ULPH (forthcoming) The indirect effects of auditing taxpayers, *Public Finance Review*.

REINGANUM, J. and L. WILDE (1985) Income tax compliance in a principal-agent framework, *Journal of Public Economics* 26(1), 1-18.

REINGANUM, J. and L. WILDE (1986) Equilibrium verification and reporting policies in a model of tax compliance, *International Economic Review* **27**(3), 739-760.

RIEGER, M. O. and M. WANG (2006) Cumulative prospect theory and the St. Petersburg paradox, *Economic Theory* **28**(3), 665-79.

ROTHSCHILD, M. and J. E. STIGLITZ (1971) Increasing risk II. Its economic consequences. *Journal of Economic Theory* $\mathbf{3}(1)$, 66-84.

SCHOLZ, J. T., and N. PINNEY (1995) Duty, fear, and tax compliance: the heuristic basis of citizenship behavior, *American Journal of Political Science* **39**(2), 490-512.

SLEMROD, J. (2007) Cheating ourselves: the economics of tax evasion, Journal of Economic Perspectives **21**(1), 25-48.

SLEMROD, J. and S. YITZHAKI (1987) The optimal size of a tax collection agency, *Scandinavian Journal of Economics* **89**(2), 25-34.

SNOW, A. and R. S. WARREN JR. (2005a) Ambiguity about audit probability, tax compliance, and taxpayer welfare, *Economic Inquiry* **43**(4), 865-871.

SNOW, A. and R. S. WARREN JR. (2005b) Tax evasion under random audits with uncertain detection, *Economics Letters* 88(1), 97-100.

SRINIVASAN, T. N. (1973) Tax evasion: a model, *Journal of Public Economics* **2**(4), 339-346.

STERN, N. (1978) On the economic theory of policy towards crime, in *Economic Models of Criminal Behavior*, J. M. Heineke, ed., Amsterdam: North-Holland.

TVERSKY, A. and C. R. FOX (1994) Weighting risk and uncertainty, *Psychological Review* **102**(2), 269-283.

TVERSKY, A. and D. KAHNEMAN (1992) Advances in prospect theory: cumulative representation of uncertainty, *Journal of Risk and Uncertainty* 5(4), 297-323.

YITZHAKI, S. (1974) A note on income tax evasion: a theoretical analysis, Journal of Public Economics **3**(2), 201-202.

Appendix

Proof of Proposition 1

Existence: I begin by showing that $\lim_{p\downarrow 0} G[X,p] > 0$. As $p \downarrow 0$ I have that $h[\tau/p] \uparrow 1$ and $e_q \downarrow 0$. Therefore, (6) gives $\lim_{p\downarrow 0} \partial X[p,f] / \partial p = -\lim_{p\downarrow 0} (\theta/D) (U'[W_g] + (f-1)U'[W_b]) > 0$, which, in turn, implies that $\lim_{p\downarrow 0} G[X,p] = n \lim_{p\downarrow 0} \left(W_g - W_b + \theta \frac{\partial X[p,f]}{\partial p} \right) > 0$. I now show that G[X,p] < 0 where $p = (h[\tau/p]f - 1) / (h[\tau/p]f - 1 + e_q) < 1$. Setting G[X,p] = 0 in (5), and substituting for $\frac{\partial X[p,f]}{\partial p}$ from (6) I obtain:

$$(W_g - W_b) \left\{ \begin{array}{c} (1-p) (1-e_q) U'' [W_g] \\ - (qf-1) \{e_q (1-p) - p (qf-1)\} U'' [W_b] \end{array} \right\} \\ = (1-pqf) \{U' [W_g] - \{1-qf (1-e_q)\} U' [W_b]\}$$
(A.1)

Suppose, by contradiction, that $e_q = p(qf-1)/(1-p)$, then substituting in (A.1) obtains $(W_g - W_b) U''[W_g] = (qf-1) (U'[W_b] - U'[W_g])$, which is a contradiction since the l.h.s. is negative and the r.h.s. is positive, implying G[X, p] < 0. It follows, by continuity, that there exists a p satisfying p > 0and $p < (h[\tau/p] f - 1) / (h[\tau/p] f - 1 + e_q)$ such that G[X, p] = 0.

Uniqueness: I first show that E[R] is a convex function of (x, p): the determinant of the Hessian matrix is $|H| = (fn\theta\partial (ph[\tau/p])/\partial p)^2 > 0$. The iso-expected revenue curves in Figure 1 are therefore concave to the origin. The constraint X[p, f] is not globally concave because, taking q as constant, compliance is an increasing and convex function of p. Since q is approximately constant close to unity, X[p, f] is increasing and convex for p sufficiently close to zero. However, to generate multiple equilibria would require X[p, f] to be downward sloping on the convex interval, and for the convex interval to be sandwiched between two concave intervals, neither of which is the case.

It remains to check whether the constraint and objective functions coincide at more than a single point on the interval where both are concave. To see this is not the case, note that iso-expected revenue intersects the line x = 0 for $p = p_R$, where $p_R = 1/h [\tau/p_R] f$. The constraint X[p, f] intersects x = 0 for $p = p_x$ (which may not be unique), where $(1 - p_x) U'[y] - p_x (h [\tau/p_x] f - 1) U'[y (1 - h [\tau/p_x] f \theta)] = 0$. Substituting p_R into the definition of p_x yields $((h [\tau/p_R] f - 1) / h [\tau/p_R] f) (U'[y] - U'[y (1 - h [\tau/p_R] f \theta)]) < 0$, from which it follows that that $p_x < p_R$.

Proof of Proposition 2

Part (i): If x = 0 then $E[R] = pqf\theta y$. Since $\partial (pq) / \partial p = q + p (\partial q / \partial p) = q (1 - e_q) > 0$ it follows that $\partial E[R] / \partial p > 0$, implying a corner solution at p = 1.

Part (*ii*): If pqf = 1 is feasible $(\tau \ge \overline{\tau})$ then there is always a solution to G[X, p] = 0 in (5), since it implies that x = y, so also $W_g = W_b$.

Proof of Proposition 3

From (5) it is immediate that G[X, p] = 0 implies $\partial X[p, f] / \partial p = -(W_g - W_b) (1 - e_q) / \{\theta (1 - pqf)\} < 0.$

Proof of Proposition 4

From (3) an interior equilibrium for compliance must satisfy $qf < p^{-1}$. I now show that all interior equilibria also satisfy the inequality $qf < (1-p)^{-1}$. Suppose, by contradiction, that $qf = (1-p)^{-1}$, so p = (qf-1)/qf and pqf = qf-1. Substituting p = (qf-1)/qf in (2) gives $U'[W_g] - (qf-1)^2 U'[W_b] =$ 0. Now also suppose $\tau = \underline{\tau}$ which implies $e_q = pqf$. Substituting for e_q in (A.1) I obtain

$$G[X,p] = 0 \Leftrightarrow (W_g - W_b) \{ (1-p) U''[W_g] - p (qf-1) U''[W_b] \}$$

= U'[W_g] - {1 - qf (1 - pqf)} U'[W_b]. (A.2)

Substituting from (2) in both sides gives:

$$G[X, p] = 0 \Leftrightarrow (W_g - W_b) (1 - p) U'[W_g] \{A[W_b] - A[W_g]\}$$

= $p^{-1} \{U'[W_g] - (qf - 1)^2 U'[W_b]\} = 0,$

But this is a contradiction since the l.h.s. is strictly positive by assumption A3 (DARA), while the r.h.s. is zero. It follows that $(U'[W_g] - \{1 - qf(1 - pqf)\}U'[W_b])$ cannot be zero at an interior equilibrium. Instead, for $\tau \in (\underline{\tau}, \overline{\tau})$, it must hold that $(U'[W_g] - \{1 - qf(1 - pqf)\}U'[W_b]) < 0$. This implies that $U'[W_g]/U'[W_b] < 1 - qf(1 - pqf)$. Using (2) I have that $U'[W_g]/U'[W_b] = p(qf - 1)/(1 - p)$, so, solving the resulting quadratic in (qf), this implies that $qf \in (1, \min[p^{-1}, (1 - p)^{-1}])$. Then $\max_p \min[p^{-1}, (1 - p)^{-1}] = 2$ (at p = 1/2), implying qf < 2.

Proof of Proposition 5

Suppose, by contradiction, that $\partial p/\partial \tau = p/\tau$, such that $\partial q/\partial \tau = \partial h [\tau/p] / \partial \tau = 0$. Then an increase in τ in (2) leaves q unchanged and increases p. To restore the first order condition it follows that $\frac{\partial X^*[p,f]}{\partial t} = - - (\theta/D[X,p]) (U'[W] + (af - 1)U'[W_1]) > 0$ In the limit

 $\frac{\partial X^*[p,f]}{\partial p} \left| \frac{\partial p}{\partial \tau} = \frac{p}{\tau} \right|_{\tau} = -\left(\theta/D\left[X,p\right]\right) \left(U'\left[W_g\right] + \left(qf-1\right)U'\left[W_b\right]\right) > 0. \text{ In the limit} as \ \tau \uparrow \overline{\tau} \text{ I have that } W_g - W_b \to 0 \text{ and } qf \to 1, \text{ in which case } \frac{\partial X^*[p,f]}{\partial p} \left| \frac{\partial p}{\partial \tau} = \frac{p}{\tau} \right|_{\tau} = -U'\left[W_g\right] / \left\{\theta\left(1-p\right)U''\left[W_g\right]\right\} > 0. \text{ A further expression for } \lim_{\tau \uparrow \overline{\tau}} \frac{\partial X[p,f]}{\partial p} \left| \frac{\partial p}{\partial \tau} = \frac{p}{\tau} \right|_{\tau} \text{ is derived by total differentiation of the equality in (A.1), giving}$

 $\lim_{\tau\uparrow\tau} \frac{\partial X[p,f]}{\partial p} \Big|_{\frac{\partial p}{\partial \tau} = \frac{p}{\tau}} = -\left\{ \left(1 - e_q\right)/e_q \right\} \left\{ U'[W_g] / \left\{\theta \left(1 - p\right)U''[W_g] \right\} \right\}.$

The two expressions are equal iff $\lim_{\tau\uparrow\bar{\tau}} (1-e_q)/e_q = 1$, which establishes a contradiction since $\lim_{\tau\uparrow\bar{\tau}} e_q = 1$. From analysis of derivatives it follows that $\lim_{\tau\uparrow\bar{\tau}} \partial p/\partial\tau > p/\tau > 0$, so also $\lim_{\tau\uparrow\bar{\tau}} \partial q/\partial\tau < 0$.

To establish the sign of $\lim_{\tau\uparrow\tau} \partial X^*[p, f] / \partial \tau$ I can now denote $\partial p / \partial \tau = \beta p / \tau$, where $\beta > 1$ is a scalar. It follows that $\frac{\partial q}{\partial \tau} \Big|_{\frac{\partial p}{\partial \tau} = \frac{\beta p}{\tau}} = \frac{qe_q}{\tau} (1 - \beta) < 0$. Differentiating $T[X^*, p] = 0$ in (2) I have that:

$$\frac{\partial X^*\left[p,f\right]}{\partial \tau} \Big|_{\frac{\partial p}{\partial \tau} = \frac{\beta p}{\tau}} \gtrless 0 \Leftrightarrow \beta \leqslant -\frac{e_q \left\{qfU'\left[W_b\right] - \left(qf-1\right)\left(W_g - W_b\right)U''\left[W_b\right]\right\}}{\left(\begin{array}{c}U'\left[W_g\right] - U'\left[W_b\right] \left\{1 - fq\left(1 - e_q\right)\right\}\right) \\ +e_q \left(qf-1\right)\left(W_g - W_b\right)U'''\left[W_b\right]\right)} \right)}.$$
(A.3)

In the limit as $\tau \uparrow \overline{\tau}$, (A.3) implies that $\beta > -\lim_{\tau \uparrow \overline{\tau}} e_q / (1 - e_q) < 0$, so it must be that $\lim_{\tau \uparrow \overline{\tau}} \partial X^* [p, f] / \partial \tau < 0$.

Proof of Proposition 6

Part (i): Under probability weighting (6) becomes:

$$\begin{aligned} \frac{\partial x^w}{\partial p^w} &= -\left(\frac{\theta}{E^w}\right) \left\{ \begin{array}{l} w'\left[p^w\right] \left(U'\left[W_g^w\right] + \left(q^w f - 1\right) U'\left[W_b^w\right]\right) \\ &+ e_q^w \left(\frac{w[p^w]}{p^w}\right) \left\{\left(q^w f - 1\right) \left(W_g^w - W_b^w\right) U''\left[W_b^w\right] - q^w f U'\left[W_b^w\right]\right\} \end{array} \right\}, \end{aligned}$$
where $E^w = \theta^2 \left\{ w\left[p^w\right] \left(q^w f - 1\right)^2 U''\left[W_b^w\right] + \left(1 - w\left[p^w\right]\right) U''\left[W_g^w\right]\right\}.$ Suppose, by contradiction, that $(p^w, x^w) = (p^*, x^*)$ then I have that:

$$\begin{split} \frac{\partial x^{w}}{\partial p^{w}} &- \frac{\partial x^{*}}{\partial p^{*}} = \\ \left(\frac{\theta}{D^{*}E^{*}}\right) \left\{ \begin{array}{l} p^{*} \left\{ U'\left[W_{g}^{*}\right] + \left(q^{*}f - 1\right)U'\left[W_{b}^{*}\right]\right\}w\left[p^{*}\right]\left(1 - e_{w}^{*}\right)\left(q^{*}f - 1\right)^{2}U''\left[W_{b}^{*}\right] \\ &+ p^{*} \left\{1 - w'\left[p^{*}\right] - w\left[p^{*}\right]\left(1 - e_{w}^{*}\right)\right\}U''\left[W_{g}^{*}\right] \\ &- e_{q}\left(w\left[p^{*}\right] - p^{*}\right)U''\left[W_{g}^{*}\right]\left\{\left(q^{*}f - 1\right)\left(W_{g}^{*} - W_{b}^{*}\right) - q^{*}fU'\left[W_{b}^{*}\right]\right\} \\ & \left(A.4\right) \end{split} \right\}, \end{split}$$

where e_w is the elasticity of w[p]. As $p^* \downarrow 0$ I have that $w[p^*] = p^*$, so $e_w^*[0] = w'[0] > 1$. This implies that $1 - w'[0] - w[0](1 - e_w^*[0]) = 1 - w'[0] < 0$. Using these observations in (A.4) yields that $\frac{\partial x^w}{\partial p^w} - \frac{\partial x^*}{\partial p^*} > 0$, contradicting the supposed solution at $(p^w, x^w) = (p^*, x^*)$. Since $\partial G[x, p] / \partial p < 0$ it follows that $p^w > p^*$, and therefore $q^w < q^*$.

Part (*ii*): At $p^* = p_f$ I have $e_w^* = w' [p_f] < 1$ and $1 - w' [p^*] - w [p^*] (1 - e_w^*) = (1 - w [p_f]) (1 - w' [p_f]) > 0$. Hence, $\frac{\partial x^w}{\partial p^w} - \frac{\partial x^*}{\partial p^*} < 0$, contradicting the supposed solution at $(p^w, x^w) = (p^*, x^*)$. Since $\partial G [x, p] / \partial p < 0$ it follows that $p^w < p^*$, and therefore $q^w > q^*$.

Part (*iii*): As $p^* \uparrow 1$ I have $e_w^* [1] = w' [1] > 1$ and $1 - w' [1] - w [1] (1 - e_w^* [1]) = 0$. An analogous argument to Part (*i*) therefore applies.

Proof of Proposition 8

Substituting (10) into (5) gives

$$(W_g - W_b) \left\{ \begin{array}{c} (1-p) \left(1-e_q\right) U'' \left[W_g\right] \\ -\int \left(\varepsilon f - 1\right) \left\{e_q \left(1-p\right) - p \left(\varepsilon f - 1\right)\right\} U'' \left[W_b \left[\varepsilon\right]\right] \ dQ \left[\varepsilon\right] \right\} \\ = \left(1-pqf\right) \left(U' \left[W_g\right] + \int \left(\varepsilon f - 1 - qfe_q\right) U' \left[W_b \left[\varepsilon\right]\right] \ dQ \left[\varepsilon\right] \right).$$
(A.5)

Suppose, en route to a contradiction, that $(p^*, x^*) = (p^u, x^u)$ then both (A.5) and the equivalent relation under certainty (A.1) must hold. Taking the second derivative of the integrand in the r.h.s. of (A.5) gives

$$\frac{\partial^2 \left(\varepsilon f - 1 - qfe_q\right)}{\left(\partial\varepsilon\right)^2} = -\left(\frac{W_g - W_b}{q}\right) \left(2U''\left[W_b\right] - \left(\varepsilon f - 1 - qfe_q\right)\frac{W_g - W_b}{q}U'''\left[W_b\right]\right)$$
(A.6)

Within the second bracket, the first term is negative under risk aversion and the second is negative under downside risk aversion (as $\varepsilon > (1 + qfe_q)/f$ by assumption). According to Rothschild and Stiglitz (1971), an integrand increases (decreases) with a mean-preserving spread if it is convex (concave). Therefore (A.6) implies

$$\int \left(\varepsilon f - 1 - qfe_q\right) U'\left[W_b\left[\varepsilon\right]\right] dQ\left[\varepsilon\right] > \left(qf - 1 - qfe_q\right) U'\left[W_b\right].$$

Using the assumption of decreasing absolute prudence, which implies U'''' < 0, similar reasoning can be used to show that, if beliefs satisfy $(e_q (1-p) + 2p)/2pf < \varepsilon < (e_q (1-p) + p)/pf$, then

$$\int (\varepsilon f - 1) \{ e_q (1 - p) - p (\varepsilon f - 1) \} U'' [W_b [\varepsilon]] dQ [\varepsilon]$$

> $(qf - 1) \{ e_q (1 - p) - p (qf - 1) \} U'' [W_b].$

But then (A.1) and (A.5) cannot hold for $(p^*, x^*) = (p^u, x^u)$ as the l.h.s. of (A.5) is smaller than the l.h.s. of (A.1), while the r.h.s. of (A.5) exceeds the r.h.s. of (A.1). Instead, it must hold that $\partial X [p, f] / \partial p > \partial X^u [p, f] / \partial p$. In order to restore (5) it must hold that $p^u < p^*$, which implies $q^u > q^*$ and, as $\partial X [p, f] / \partial p < 0, x^u > x^*$.

List of Figures

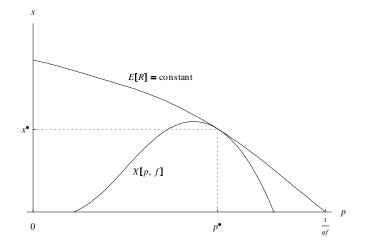


Figure 1: Equilibrium between taxpayers and the tax authority.

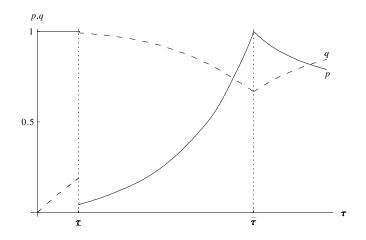


Figure 2: Optimal audit probability and effectiveness (for CRRA utilty and h[L] as the exponential distribution function).

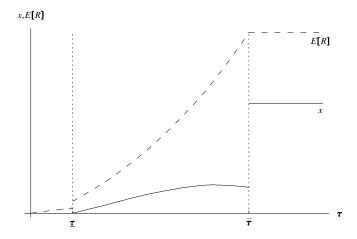


Figure 3: Optimal compliance and expected revenue (for CRRA utilty and h[L] as the exponential distribution function).