Collage Impronet

for Voice + Others


Rich Perks


Instructions to Editor:

- 1.) Distribute one-page score to improvising musicians.
- 2.) Collect audio recordings from improvising musicians.
- 3.) Edit audio recordings into *Collage Impronet*.

Collage Impronet








'Time passing slowly, I hear your voice in my mind, It comforts me so'.





	Instructions to musicians:	Additional notes:
$ \begin{array}{c} $	1.) Do not spend more than 1 hr recording these models.	 If your instrument does not have enough notes, or a sufficient range to play model as written (i.e. theme or chords etc.), play as close as possible regarding shape, develpoment, dynamic etc.
	2.) Provide audio recordings of:1 x Theme as written	- Theme and chords written in concert pitch. Please transpose as necessary.
	1 x Theme (<i>Embellish</i>) 1 x 30 - 60 sec. Theme (<i>Improvise around</i>) 1 x each of the five models for duration specified	
	3.) Label tracks: Ta, Tb, Tc, i, ii, iii, iv, v respectively.	- Embellish: Decorate material provided.
	4.) Deliver audio files back to Editor.	- <i>Improvise around:</i> Improvise around the provided melody with little restriction. Refer to/ Draw influence from written material but make your own.

