Bullying and Homophobia in UK Schools:

A Perspective on Factors Affecting Resilience and Recovery

Ian Rivers

Helen Cowie

ABSTRACT: This article reports the results of a three-year study focusing on the experiences of a sample of lesbian, gay, and bisexual (LGB) people in the United Kingdom who were victimized by their peers at school. Data collected from 190 LGBs suggested that experiences of victimization at school were both long-term and systematic, and were perpetrated by groups rather than by individuals. Subsequently, data collected from a sub-sample of 119 participants indicated that over 50 percent had contemplated self-harm of suicide at the time they were being harassed, and that 40 percent had engaged in such behavior at least once. As adults, participants were found to exhibit symptoms associated with negative affect when contrasted with heterosexual and nonvictimized LGB peers. Seventeen percent exhibited symptoms associated with PTSD. However, the results also demonstrated that the majority of participants did not differ significantly from comparison groups in terms of self-esteem, and they had a positive attitude towards their sexual orientation. These findings are discussed with reference to the current literature about the development of resilience following exposure to violence and trauma.

KEYWORDS: Bullying; harassment; <u>higher education; homophobia;</u> mental health; post-traumatic stress; resilience; <u>self-esteem;</u> secondary education; sexual orientation; suicide; United Kingdom victimization

<u>CITATION:</u>

Rivers, I. & Cowie, H.A. (2006). Bullying and homophobia in U

schools: A perspective on factors affecting resilience and

recovery. Journal of Gay and Lesbian Issues in Education, 3(4)

11-43.

Deleted: ABOUT THE

AUTHORS: Ian Rivers is Professor

Deleted: of Applied Psychology at York St John College, a college of the University of Leeds and a Church of England Foundation

Deleted: of Community and Applied Psychology and Head of Psychology at Queen Margaret University College, Edinburgh. He is the author of over 50 book chapters and articles on lesbian and gay development and

Deleted: is

Formatted: Right: -1.27 cm, Line spacing: Double

Deleted: until 2005

Deleted: currently

Deleted: was the

Deleted: Co-ordinator

Deleted: Director of the Social Inclusion and Diversity Research Unit at York St John College. Helen Cowie is Professor of Mental Health and Youth at the European Institute of Health and Medical Sciences, University of Surrey. She is currently D

$\textbf{Deleted:} \ \mathbf{d}$

Deleted: irector of the UK Observatory for the Promotion of Non-Violence www.ukobservatory.com and has authored over 100 books, articles and chapters on child development with a particular focus on issues around the emotional health a (... [1]) Deleted: several books of supporting young people in schools.

Deleted: (E-mail:

irivers

Deleted: .rivers@yorksj

Deleted: @qmuc.ac.uk).

Formatted: Default Paragraph Font

Formatted: Font: Bold

In the United Kingdom (UK), estimates of bullying behavior Suggest that as many as 27 percent of junior/middle school children and 10 percent of secondary school children are bullied "sometimes" or more often (Whitney & Smith, 1993). While comparable research conducted in other countries has found a considerable degree of variation in the number of pupils who report being bullied at school, the last decade has seen a concerted international effort to tackle this type of victimisation, (Menesini, Eslea, Genta, Gianetti, Fonzi, & Constabile, 1997; Olweus, 1994; Perry, Kusel, & Perry, 1988; Smith, Morita, Junger-Tas, Olweus, Catalano, & Slee, 1999; Smith & Sharp, 1994).

Of relevance to the present study is the finding that a high percentage of victimized students remain silent about their distress. The percentage of pupils who tell their teacher or anyone at home that they have been bullied increases fairly consistently with frequency of being bullied, especially for the highest reported frequency of "several times a week;" but even for these, only about a half of secondary pupils tell anyone at home,. Some victims may seek help from peers, teachers, or parents. However, many withdraw, staying silent about their suffering. Since the admission of being upset can provoke derision or hostility from peers and retaliation from the bullies, it often seems safer for a victimized young person to

3

Deleted:

silently endure the abuse.

Nevertheless, strong evidence suggests that there is great value for a victimized student in telling someone about the problem., Smith, Talamelli, Cowie, Naylor and Chauhan (2004) found that a significantly higher proportion of "escaped" victim Formatted: Highlight (those who had been victims of bullying two years previously but

at the time of a follow-up, reported that they were no longer, being bullied) than continuing victims reported the effectiveness of telling someone. Escaped victims also reported that they had actively sought out new or different friends who then acted as protectors against bullying. This is line with findings by Boulton, Trueman, Chau, Whitehand and Amatya (1999) who found that even one good or mutual friendship can be a significant protection against bullying.

Similarly, systems of peer support can provide protection and a haven for victimized students. Peer support projects which currently run in several UK schools enable students to offer help and support through the setting up projects run by and for children and young people with adult supervision (Cowie, Naylor, Talamelli, Chauhan and Smith, 2002; Cowie and Hutson, 2004). Projects, remaining under the direction and control of individual schools, are sometimes implemented as listening services, mentoring programs and/or befriending schemes. Students are trained in listening, support, and communication skills; the experience enhances and develops

Deleted: without confiding in anyone Deleted: there is

Deleted: Talamelli Deleted: in press update here and in refs Deleted: that is, young people Deleted: who

Deleted: , whoever that person might be

Formatted: Font: (Default) Courier New, 12 pt Formatted: Normal, Indent: First line: 0 cm, Right: 0 cm, Don't hyphenate Deleted: to their fellow

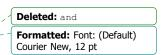
Deleted:

students Deleted:

Formatted: Font: (Default) Courier New, 12 pt Formatted: Font: (Default) Courier New, 12 pt

Formatted: Font: (Default) Courier New, 12 pt

Deleted: of each



the social and emotional well being of children and young people at school.

Naylor and Cowie (1999) investigated a sample of 52 schools with well-established anti-bullying policies and systems of peer support. They found that the pupils perceived these schools as being safer and they valued the fact that the staff cared about them enough to establish and support such systems. Furthermore, in these schools the proportion of victimised children who told no_one of their plight was substantially lower than in other schools.

Despite our increased awareness of bullying in schools, Deleted: a there remains great reticence in addressing issues such as anti- Deleted: deal of lesbian, gay, and bisexual (LGB) victimization in the classroom because it ultimately seeks to "normalise" or make common place Deleted: the the acceptability of same-sex attraction. While it is not our, Deleted: of this article purpose to explore the moral issues surrounding the inclusion of a statement relating to anti-lesbian/gay/bisexual discrimination Deleted: it has become into good behaviour policies for schools, clearly an institution evident that which fails to protect those in its charge will be held accountable for the actions or abuses that occur on its premises Deleted: United Kingdom Indeed, in the UK, prosecutions have been brought against school? Deleted: not only by contemporary pupils and their families who feel their safety Deleted: , thas been jeopardised. They have also been brought by former Deleted: who have sought pupils seeking damages for the long-term emotional effects bullying has caused them. Trafford Local Education Authority, for

5

Formatted: Font: (Default) Courier New, 12 pt, English

(U.K.)



repeal, in September, 2003, that the issue of sexuality could finally be addressed without the fear of prosecution.

Nevertheless, as Walton (2004) has recently pointed out in Canada, even in countries without such an Act and despite the publication of various resources readily available to schools that address the issue of homosexuality and homophobia, there remains an inherent unease among many heterosexual teachers in addressing the issue and often it is left to pioneering lesbian and gay educators to encourage or, in some cases, force authorities to address the issue of discrimination on the grounds of sexual orientation.

Similarly, in New South Wales it has been illegal to discriminate on the grounds of sexual orientation since 1977. This Australian state has since produced a series of resources for educators that address the issue of sexuality, homophobia and HIV/AIDS (Rivers & D'Augelli, 2001). The approach is to provide resources to teachers that deal with all forms of discrimination, neither identifying nor addressing the issue of homophobia any differently to sexism, racism, disability discrimination or any other form of social prejudice.

For lesbian gay and bisexual youth in the United Kingdom it is clear that homophobic bullying has been an *identifiable* problem in school for over two decades (Rivers, 2001; Rivers & Carragher 2003; Trenchard & Warren, 1984). It is currently estimated that LGB youth make-up between three and five percent

Deleted: I Deleted: Australia, the Government of Deleted: s Deleted: made Deleted: ion Deleted: all Deleted: Deleted: including Deleted: , in Deleted: and Deleted: then Deleted: see Deleted: and Deleted: New South Wales' Deleted: (LGB)

Deleted: A

7

Deleted:

of the school population-two thirds of whom are bullied regularly (Rivers & Duncan, 2002).

In the United States, comparable studies of the experiences	
	Deleted: men and women
of young lesbians, gay men, and bisexual youth have shown that i_{i-1}	Deleted: in the American educational system
for many, homophobic abuse has been a part of their school	
For example, one study (Crear	Deleted: indeed
experience from a very young age. For example, one study (Gross,	Deleted: in their
Aurand & Adessa, 1988) of anti-gay/lesbian abuse in Pennsylvania	
schoolsfound that 50 percent of the gay men who were surveyed and	Deleted: across the state of Pennsylvania, Gross, Aurand and Adessa (1988)
12 percent of the lesbians had experienced some form of	Deleted: %
victimisation in junior high school (12-14 years), rising to 59	Deleted: %
	Deleted: %
percent, for gay men and 21 percent, for lesbians in high school	Deleted: %
(14-18 years). According to Berrill (1992), from the evidence	
collected by various state and national task forces and	
coalitions at the time, estimates of the prevalence of school-	
based victimisation for lesbian, gay, and bisexual youth resident	t
/	Deleted: US
based victimisation for lesbian, gay, and bisexual youth resident in the <u>United States</u> ranged from <u>one-third</u> (Aurand, Adessa, &	Deleted: US Deleted: 33%
/	Deleted: US Deleted: 33% Deleted: 49%
in the United States ranged from one-third (Aurand, Adessa, &	Deleted: US Deleted: 33%
in the <u>United States ranged from one-third</u> (Aurand, Adessa, & Bush, 1985) to <u>one-half</u> .	Deleted: US Deleted: 33% Deleted: 49% Deleted: (Gross, Aurand,
in the <u>United States ranged from one-third</u> (Aurand, Adessa, & Bush, 1985) to <u>one-half.</u> <u>Similarly,</u> Pilkington and D'Augelli (1995) have reported that, of the 194 lesbian, gay and bisexual youth they surveyed	Deleted: US Deleted: 33% Deleted: 49% Deleted: (Gross, Aurand, & Adessa, 1988).
in the <u>United States ranged from one-third</u> (Aurand, Adessa, & Bush, 1985) to <u>one-half.</u> <u>Similarly, Pilkington and D'Augelli (1995) have reported</u>	Deleted: US Deleted: 33% Deleted: 49% Deleted: (Gross, Aurand, & Adessa, 1988).
in the <u>United States ranged from one-third</u> (Aurand, Adessa, & Bush, 1985) to <u>one-half.</u> <u>Similarly,</u> Pilkington and D'Augelli (1995) have reported that, of the 194 lesbian, gay and bisexual youth they surveyed	Deleted: US Deleted: 33% Deleted: 49% Deleted: (Gross, Aurand, & Adessa, 1988). Deleted: %
<pre>in the United States ranged from one-third (Aurand, Adessa, & Bush, 1985) to one-half. Similarly, Pilkington and D'Augelli (1995) have reported that, of the 194 lesbian, gay and bisexual youth they surveyed (aged between 15-21 years), 30 percent of gay and bisexual young</pre>	Deleted: US Deleted: 33% Deleted: 49% Deleted: (Gross, Aurand, & Adessa, 1988). Deleted: % Deleted: %
<pre>in the <u>United States ranged from one-third (Aurand, Adessa, &</u> Bush, 1985) to <u>one-half.</u> <u>Similarly, Pilkington and D'Augelli (1995) have reported</u> that, of the 194 lesbian, gay and bisexual youth they surveyed (aged between 15-21 years), 30 percent of gay and bisexual young men and 35 percent of lesbian and bisexual young women said they</pre>	Deleted: US Deleted: 33% Deleted: 49% Deleted: (Gross, Aurand, & Adessa, 1988). Deleted: % Deleted: %
<pre>in the United States ranged from one-third (Aurand, Adessa, & Bush, 1985) to one-half. <u>Similarly,</u> Pilkington and D'Augelli (1995) have reported that, of the 194 lesbian, gay and bisexual youth they surveyed (aged between 15-21 years), 30 percent of gay and bisexual young men and 35 percent of lesbian and bisexual young women said they had experienced some form of harassment or verbal abuse in school</pre>	Deleted: US Deleted: 33% Deleted: 49% Deleted: (Gross, Aurand, & Adessa, 1988). Deleted: % Deleted: %

Deleted: 8 percentof young men and 19 percent, of young women indicated that Deleted: % their degree of openness about their sexual orientation was influenced by the fear of physical violence being directed against them.

Similar results have been found in small scale studies Deleted: lesbian, gay and during the 1980's focusing upon the experiences of LGB bisexual adolescents growing up in local communities. For example, Remafedi (1987) noted that, among the sample of 29 young gay men he surveyed (aged 15-19 years) in the Minneapolis and St. Paul Deleted: area of Minnesota, one-third had been the victims of a physical Deleted: 8 assault, with 50 percent of those occurring within the school, environment. In another study, Sears (1991) reported that, of the Deleted: men and women 36 young lesbians, gay men and bisexual Southerners he questioned, 35 recalled their classmates having negative attitudes towards homosexuality/bisexuality and that most feared being victimised or harassed if they "came out" in high school. Deleted: 2 (Only two participants reported finding friends who were supportive.)

Double However, the clearest and most recent view of the current Deleted: lesbian, gay and bisexual problems faced by LGB students comes from a study conducted with 237,544 students (grades 7-9) by the University of California, Davis (California Safe Schools Coalition and the 4-H Center for Youth Development, 2004). Overall, 7.5 percent of students reported being harassed because they "are gay or lesbian or , someone thought [they] were." The researchers found that those

Deleted: %	
Deleted: (17,815)	
Deleted	

Formatted: Line spacing:

students harassed because of their sexual orientation were more likely to obtain grades below "C" (24%) when compared to nonharassed peers (17%). They were also more likely to report missing school because they felt unsafe (27%) as compared to nonharassed peers (75%) and were at greater risk of depression (55%/23% respectively), considering suicide (45%/14%, respectively) or making plans to commit suicide (35%/9%, respectively).

The fear of being socially isolated from a peer group is one of the driving forces behind LGB youth remaining hidden (Pilkington <u>& D'Augelli, 1995</u>). Those young men and women who do decide to disclose their sexual orientation to others can face a great deal of hostility, and, as Fricke (1981) pointed out, such hostilitý is not necessarily expressed in the form of physical assault, verbal abuse, or social isolation:

One day while sitting in a science class, I happened to glance around the room and detect a fellow class-mate glaring at me. I overlooked it at first, but ten minutes later I noticed he was still staring. His name was Bill Quillar. He must have been a quiet student because I had hardly ever taken notice of him before. I never saw him fraternizing with anyone else. He was a small student, not intimidating in size, but the look in his eyes was petrifying. He stared at me with an uninterrupted gaze that could melt steel. It was a look of complete disgust. I

Deleted: As Pilkington and D'Augelli (1995)

Deleted: young lesbians,

gay men and bisexual men and women

indicated in their

study,

Deleted: t

Deleted: has

ignored him. but the next day he was staring again. and the next...and the next...and the next (pp. 28-29). Formatted: Indent: First line: 1.27 cm Pathways of Development from Adolescence to Adulthood. Rivers (1999) reviewed some of the research purporting to show a developmental link between a negative event occurring in childhood (e.g., exposure to violence and trauma) and negative Deleted: However, it was noted with interest affect in later years (Kovacs & Devlin, 1998). Interesetingly, that the findings from the only longitudinal study of the consequences Formatted: Font: Italic of peer victimization at school does not concur with those from numerous cross sectional and retrospective studies that have claimed to find an association between adult psychopathology and childhood trauma (Olweus, 1993). In fact, in his study of 71 Deleted: , young men who had been victimized as teenagers at school and whom Deleted: years he followed until the age of 23, Olweus did not find any indicés of anxiety, introversion, unassertiveness, or susceptibility to stress. While he did find some suggestion of a higher rate of depressive symptoms, socially these young men were not found to be incompetent, nor did they portray any of the manifest symptoms Deleted: associated with long-term exposure to harassment. Deleted: [EN: YOUR NEXT PARAGRAPHS EXPLAINS WHY SUCH VULNERABILITY Additionally, a number of possible explanations have been WOULD EXIST, BUT IT DOES NOT EXPLAIN offered by researchers to explain the reasons underpinning ADDRESS THE OLWEUS FINDING. ADD A COUPLE OF SENTENCES AS TO WHY THIS DISCORDANT DATA continued vulnerability in adulthood following trauma in MIGHT HAVE BEEN FOUND.]¶ childhood. Wyatt, Guthrie and Notgrass (1992) have argued that, Formatted: Highlight Deleted: who have for women in particular, experiences of re-victimization in attempted Deleted: some

adulthood have the effect of compounding earlier childhood

experiences resulting in deterioration in social competence and functioning. Alternatively, Hawker (1997) has suggested that the nature of the victimization a young person experiences at school may have an effect upon their ability to overcome social inhibition. More recently, King, King, Fairbank, Keane, and Adams (1998) have suggested that the degree of functional social support an individual receives post-trauma has an effect upon resilience and recovery. This view is partially supported by Deleted: : they have argued Hartup and Stevens' (1997) meta-analysis, concluding that young people with few social support mechanisms at school are likely to suffer from low self-esteem and are less likely to cope effectively with upheavals. Olweus' longitudinal study focused solely on men, ignoring the role sex may have upon recovery. Similarly it is unclear whether factors such as those identified Formatted: Font: Italic by Hawker and King et al. were explored fully. Thus, the presence of long-term effects other than depression may have been masked by the assumption of homogeneity within the sample. Deleted: lesbian, gay and

With respect to LGB youth, it may be argued that, in order bisexual to understand life-span development, it is necessary to think of an individual as not having one particular pathway or trajectory, but that s/he has several potential pathways or trajectories, each one molded by the familial, social/communal and cultural. experiences an individual encounters along the way (Rivers, 1997). Similarly, Rutter (1989; 1996) has argued that those who experience trauma as children and who remain vulnerable as adults may not have been given the opportunity to come to terms with their early experiences either through counseling or social support, whereas those who received either counseling or support soon after are able to leave behind most, if not all, of the emotional baggage they carried from childhood or adolescence.

In the present study, we considered those factors which may help us explain why some former victims of violence and harassment are able to leave their childhood experiences behind them, while others remain psychologically embedded in their school days.

METHOD

Participants

<u>}.</u>	Deleted: The present
This study consisted of three related empirical	
investigations: a exploration of the nature of lesbian, gay,	
bisexual and transgender adults' experiences of anti-lesbian, gay	
and bisexual victimization at school (n=190); a study of psycho-	
social correlates and long-term implications of such behavior for	
a sub-sample of 119 participants; and, finally, a small number of	Deleted:
interviews (n=16). As data from the exploratory study of anti-	
lesbian, gay, and bisexual victimization at school were primarily	Deleted: was
retrospective, the reliability of participants' autobiographical	
memories was assessed with a sub-sample of 60 participants who	
completed the same questionnaire at a 12-14 month interval	
(Rivers, 2001).	

13

Deleted:

Deleted: was Data were eventually gathered from 150 gay and bisexual men, 1 male-to-female transgendered person, and 39 lesbian and bisexual women. Ages ranged from 16-66 years (mean: 29 years). In terms of ethnicity, the majority of participants were White European (185), 4 were Asian or South East Asian and 1 was African-Caribbean. <u>Eight-four percent</u> had attended state schools; <u>Deleted: 84%</u> 16 percent, had attended private or public school.

Following the initial study, those who agreed to participate further were sent a second survey instrument, which included a number of standardized measures (detailed below) covering experiences of anti-lesbian, gay, and bisexual victimization at work, relationship status and quality, negative affect, internalized homophobia, sexual behavior and post-traumatic stress. They were also asked to complete a life-events checklist. For this part of the study, data came from 92 gay and bisexual men and 27 lesbian and bisexual women. Ages ranges from 16-54 years (mean: 28 years). In terms of ethnicity, 116 were White European, 2 were Asian or South East Asian and 1 was African-Caribbean. Eight-four percent had attended state schools.

Deleted: 84% had attended state schools and 16% had attended private or public school. In addition to the collection of quantitative data, a series of interviews were also conducted with 13 gay and bisexual men and 3 lesbian and bisexual women.

Procedure

14

Deleted: participants

To gain as wide a distribution of participants within the population as possible, a multi-method sampling strategy was employed incorporating media advertisements, and liaison with Deleted: United Kingdom various community organizations and help lines throughout the \mathcal{I} K. Inclusion in the study required participants to evidence their experiences of anti-lesbian, gay, and bisexual victimization at school both quantitatively and qualitatively on the survey Deleted: (instrument (an adapted version of that used by Olweus [1991]. Deleted:) Deleted: in his national Those who experienced victimization at school for reasons other survey of harassment at school in Norway. (than their actual or perceived sexual orientation were not Deleted:) included in the data set.

Those agreeing to participate further were sent the second survey instrument which included a number of standardized measures together with a request to participate in an in-depth interview. The interview schedule, which was devised using openended questions, revisited issues relating to experiences of anti-lesbian, gay, and bisexual victimization at school, adolescence, personal relationships, and work. Transcripts were analyzed using the grounded theory technique (Cowie & Rivers, 2000).

Materials

Bullying at School Questionnaire. The primary measure of bullying in schools used in this study was that developed by Olweus (1991) for his national study of children's bullying

Deleted: Dan

Deleted: As noted above, those participants who

agreed

behavior in Norway. This questionnaire, however, has been used in Deleted: Given that t various forms by researchers in the UK, Canada, the Netherlands, Deleted: United Kingdom Sweden, Spain, Portugal, Italy, Ireland, and Japan (Olweus, 1994; Smith & Sharp, 1994), and it allows for comparison with other to be an appropriate measure to use, thus research data on the nature and frequency of bullying behaviour Deleted: ing

According to Smith and Sharp (1994), this questionnaire has shown satisfactory test-retest reliability, with composites of 3-5 self-report bullying items correlating between .40 and .60 Deleted: also respectively (Olweus, 1994). It, too, has shown a reasonable Deleted: with degree of concordance with peer nomination measures. Perry, Kuśel Deleted: ing and Perry (1988) report a coefficient of .42, and Olweus (1977) Deleted: ing reports coefficients ranging from .62 to .68 based upon students proportional estimates of bullying behaviour in their class. In Deleted: version used by addition, the Whitney and Smith (1993) version has been shown to be sensitive to both age and gender differences in types of bullying behaviour experienced in school, and it has also been shown to have a reasonable degree of concordance when compared to other measures of bullying with kappa coefficients ranging from .20 to .48 (Rivers & Smith, 1994).

Life Skills and Experiences. This questionnaire was subdivided into two sections: employment and qualifications; experiences of bullying or harassment at work. The first section consists of four items, as participants are asked to describe their current occupation and employment situation, whether or no

Deleted:	, and
Deleted:	In t
Deleted:	which
Deleted:	ed
Deleted:	4)
Deleted:	we

they worked full-time, part-time, freelance or seasonal, and the number of formal (academic) qualifications obtained. They also Deleted: they had Deleted: In addition, t were asked to describe any skills or potential skills they felt they had, whether or not they had been given an opportunity to use them, and if they felt there had been anything stopping them from developing these skills to their fullest potential.

In the second section (14 items), participants indicated, whether or not they had been bullied/harassed at work or <u>at</u> college/university. Questions were very similar to those asked in the school bullying questionnaire (see above) with appropriate changes in terminology.

Relationship Status and Quality. Pinto and Hollandworth's (1984) possessiveness scale was included <u>here to assess the</u> quality of the relationships participants enjoyed with their same-sex partners. <u>The scale consists of 21 statements such as</u>, <u>"I would encourage my partner to make new friends" or</u>, <u>"When we</u> <u>are apart, I would feel unloved and lonely" and participants were</u> <u>asked to indicate how they did or would react/feel in a</u> relationship using a 5-point Likert-type scale.

As Gilmartin (1987) had shown in his retrospective examination of severe love-shyness in heterosexual men who had been victimised in school, social interaction in adulthood was associated with "painful anticipatory anxiety feelings" (p. 483). In addition, Kurdek (1994) has argued that the quality and success of lesbian and gay relationships is based not only upon a

17

Deleted: were asked to

degree of interdependence but also an ability to resolve disputes and issues of power successfully.

Deleted: Pinto and Hollandsworth (1984) In terms of test validation, this scale shows good testreport that their Deleted: 2 retest reliability at both <u>two</u>, weeks (.80) and <u>eight</u>, weeks (.85)Deleted: 8 as well as good construct validity (correlations with measures of Deleted: and dependency and romantic love were significant at p < .01 and p <Deleted: They .05 respectively). Pinto and Hollandworth's (1984) also report Deleted: that the scale good concurrent validity based upon a comparative analysis of, has therapist case notes and possessiveness scale scores for 31 clients referred to a community mental health centre over a period of three months.

statements such as, "I would encourage my partner to make new friends" or, "When we are apart, I would feel Life Events. The Psychiatric Epidemiological Research unloved and lonely" and Interview (PERI) Life-Events Scale (Dohrenwend, Krasnoff, participants were asked to indicate how they did or would react/feel Askenasy, & Dohrenwend, 1978) assesses both positive and negative in a relationship using a 5-point Likert-type scale. life experiences. For this project, the 102 item scale was broked Deleted: was used to down in 10 subsections: school/college/university, work and Deleted: (102 items in total). employment, personal relationships, having children, family issues, residence, crime and legal matters, personal finances, social activities and events, general issues and health-related issues. Several items on the scale were altered in order for the scale to be relevant to a British sample (e.g., "foreclosure on a

home" was changed to "repossession of a home").

 Deleted: [GIVE ONE

 TYPICAL EXAMPLE OF SUCH

 A CHANGE]

 Formatted: Highlight

 Deleted: .

Deleted: The scale consists of 21

Negative Affect. The Multiple Affect Adjective Check-List (MAACL) Lubin's (1965) was included in the survey material as a measure of negative affect. The MAACL consists of 132 adjectives which participants are asked to check if they reflected how they felt when they completed the questionnaire. Each of the affective scales was scored according to whether participants had "checked" the plus (+) items or left blank the minus (-) items. Scores for all three scales were calculated by adding all the plus items ticked with

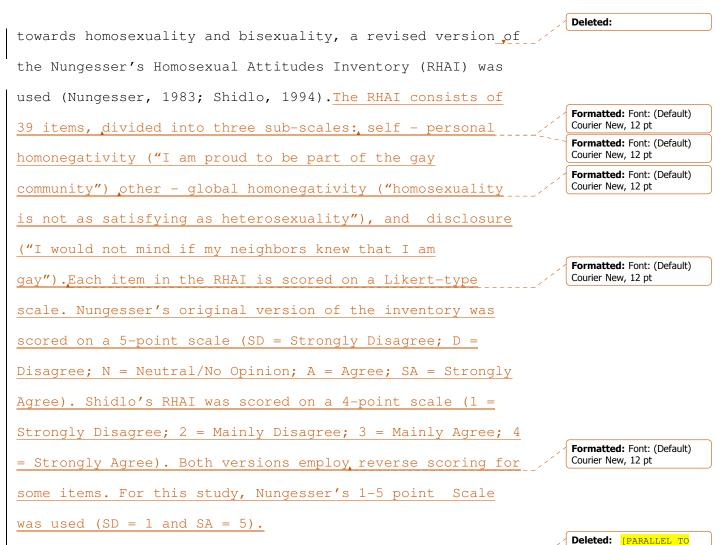
all the minus items left blank.

Measures of test validation show that the MAACL has good internal consistency when used with non-psychiatric patients-the Cronbach alpha coefficients for levels of depression, anxiety and hostility were .92, .79, and .90 respectively (Zuckerman & Lubin, 1965). Furthermore, in terms of test-retest reliability Zuckerman, Lubin, Vogel and Valerius (1964) found that among their sample of college students, the group means for affective states remained relatively stable across time. Similarly, among psychiatric patients, Tolor and Mabli (1965) found little change in group mean scores.

For the purposes of this study, the normative data supplied by Zuckerman and Lubin (1965) were discarded. Three "new" comparative data sets were collected over a two-year period from a sample of undergraduates attending <u>four</u> British universities. **Internalized Homophobia**. In order to assess issues of self-image, fear of disclosure, and general attitudes

Formatted: Left, Line spacing: Double

Deleted: Zuckerman and



For this project, several syntactical revisions were made to Shidlo's version of RHAI to make it applicable to lesbian and bisexual women. Consequently, scores for internal consistency for

the version of the RHAI used in this study were again calculated using the data gathered from a sample of 116 LGB adults who were members of either <u>queer</u> community groups or university LGB student associations in the United Kingdom. The Cronbach alpha coefficient for the total RHAI was found to be moderate to good

OTHER SECTIONS NEED TO DESCRIBE LENGTH OF SCALE AND EXAMPLES OF QUESTIONS] 1 Formatted: Highlight r Deleted: lesbian, gay and bisexual

Deleted: lesbian, gay and bisexual Deleted: lesbian, gay and bisexual

 $(\alpha = .86)$ and the coefficients for subscales "self," "other," and "disclosure" were found to be .80, .71, and .78 respectively. The total RHAI was also found to correlate significantly with the Multiple Affect Adjective Check-List (MAACL) scale for depression (r [85] = .44, p < .001).

Post-Traumatic Stress. Post-traumatic stress was assessed Deleted: (using a new instrument: Post Traumatic Experience Questionnairé Deleted: ; PTEQ (Rivers, 1999), which is divided into three sub-indexes (recollection, associative features, and day-to-day events), Deleted: and reflecting the diagnostic categories specified by the American Deleted: s **Deleted:** (1994) Psychiatric Association (1994) for PTSD. In terms of construct validity, scores for the total PTEQ were found to correlate significantly with the Multiple Affect Adjective Check-List (MAACL) scales for depression (r [113] = .31, $p \leq$.001) and anxiety (r [113] = .27, p < .004). The Cronbach alpha coefficient for the total was found to be good (α = .90) and the Deleted: , coefficients for subscales "recollection," "associative features," and "day-to-day events" were .88, .71, and .83 respectively.

RESULTS

The Nature Bullying/Homophobia at School: Participants' Recollections The results from the first stage of the study suggested that participants' experiences of homophobia at school were both long-term (mean duration of five years), and systematic. Homophobic acts, were perpetrated by groups of peers (usually all males or groups of males and females) rather than by individuals.

The most frequent form of harassment experienced at school was found to be name-calling (82%) and being ridiculed in front of others (71%). Teasing was also reported by a large number of participants (58%) while slightly more (60%) reported being hit or kicked at school. Forty-nine percent recalled having their belongings stolen by tormentors as a form of harassment. Indirect or relational harassment <u>also</u> was frequently reported. In total, 59 percent said that rumors had been spread about them while 52, percent were often frightened by the way in which a particular person looked or stared at them. <u>Twenty-seven percent</u> reported being isolated by their peers and 11 percent admitted being sexually assaulted either by peers or teachers at school.

Contingency table analysis (χ^2) with post hoc Cramér's V test of association (Φ_c) indicated that there were significant associations between gender and specific types of harassment behavior experienced by participants at school (see Table 1). Being hit or kicked was found to be most strongly associated with gender. Gay, bisexual, and transgendered men recalling such behavior much more frequently than lesbian and bisexual women (χ^2 [1] = 17.47, p < .0001; Φ_c =. 30). Gay, bisexual, and

Deleted: 49%
Deleted: their
-
Deleted: also
Deleted: by participants
Deleted: %
Deleted: %
Deleted: said they
Deleted: 27%
Deleted: %
Deleted: (21)

Deleted: by

Deleted: while

Deleted: , and

transgendered men were also much more likely to recall being ridiculed publicly (χ^2 [1] = 6.57, p < .01; ϕ_c =. 19) or being called names at school (χ^2 [1] = 5.53, p < .02; ϕ_c =. 17). However, lesbian and bisexual women were much more likely than Deleted: than men men to recall that no one would speak to them $(\underline{\chi}^2 [1] = 4.61, \underline{p} < \underline{\chi}^2$.03; $\phi_{\rm c}$ =. 16). All other comparisons were not found to be significant at p = .05.

INSERT TABLE 1

ABOUT HERE

Types of Homophobic Abuse and Location. Physical forms of violence such as hitting or kicking were found to be significantly associated with recollections of being harassed outdoor locations such as in the school yard (ϕ = .25, p < .01) or on the way home (ϕ = .23, p < .01). By comparison, sexual assaults were associated with harassment taking place in the changing rooms of the school, most likely before or after sport events (ϕ = .20, <u>p</u> < .05).

Generally, verbal abuse was found to correlate most significantly with locations within the school building. Namecalling and/or labeling were significantly associated with locations like classrooms (ϕ = .32, p < .001), corridors (ϕ =

Deleted: was

Deleted: such as the

.23, <u>p</u> $\underline{<}$.001), <u>and changing rooms</u> ($\underline{\phi}$ = .16, <u>p</u> $\underline{<}$.05) and in

Deleted: while 'other' places (ϕ = .19, <u>p</u> < .05); teasing was more likely to occur in the changing rooms (ϕ = .16, <u>p</u> < .05). Having said that, participants' reports of being ridiculed in front of others Deleted: without suggested that such incidents occurred both within and outside of Deleted: with the school building; the most significant associations being recorded in the classrooms (ϕ = .34, p < .001) and corridors of their schools (ϕ = .26, p < .01). Being frightened by a look or stare was found to correlate significantly with various locations including the classroom (${ar \Phi}$ = .19, <u>p</u> \leq .01), corridors (ϕ = .15, <u>p</u> \leq .05), changing rooms (ϕ = .26, <u>p</u> \leq .01), on the way home (ϕ = .25, <u>p</u> \leq .01) and in "other" places (ϕ = .18, p < .05). Interestingly, no significant associations were found between location and being socially Deleted: ' isolated ("No one would speak to me") at school (all: p > .05) - Deleted: However, rumor mongering was significantly associated with reports of harassment taking place in the corridors (\oint = .26, p < .01) and changing rooms (ϕ = .27, p < .01) at school. Deleted:

Deleted: participants
those surveyed said that they had reported incidents of abuse
्र Deleted: %
when they were at school, but only 16 percent, had revealed its
nature. Significantly more participants (39%) indicated that they
had approached a parent or guardian (χ^2 [1] = 11.28, p < .001),
$\int \mathbf{D} \mathbf{e} \mathbf{r} \mathbf{d} \mathbf{r} \mathbf{r} \mathbf{d} \mathbf{r} \mathbf{r} \mathbf{d} \mathbf{r} \mathbf{r} \mathbf{r} \mathbf{d} \mathbf{r} \mathbf{r} \mathbf{r} \mathbf{r} \mathbf{r} \mathbf{r} \mathbf{r} r$
although only 15 percenthad revealed its nature.

Correlates and Long-Term Implications of Bullying/Homophobia

In the second stage of the study, participants were presented with a series of questions asking them about selfharming behavior and suicidal ideation in adolescence. They were <u>Deleted: Firstly,</u> <u>Deleted: Firstly,</u> <u>Deleted: t</u> <u>first</u> asked whether or not they had contemplated or attempted to self-harm and commit suicide as a direct result of being victimized at school. <u>Next</u>, they were asked whether they had <u>Contemplated or attempted to self-harm or commit suicide for</u> reasons other than harassment in school (they were also asked to state the reason for such behavior).

Fifty-three per cent of participants had contemplated self harming behavior or suicide as a direct result of their experiences of anti-lesbian, gay, and bisexual victimization at Deleted: 8 school. Furthermore, 40 percent reported that they had attempted Deleted: Deleted: because they to self-harm or take their own lives on at least one occasion du were Deleted: % to being victimized at school while 30 percent said that they ha Deleted: the attempted on more than one occasion (mean: 4). However, 37 Deleted: number of attempts was percent, also reported contemplating self-harm or suicide for Deleted: % **Deleted:** 19% reasons other than harassment. Nineteen percent said that they Deleted: own had attempted to hurt themselves or take their life on at least Deleted: % one occasion while 8 percent, reported that they had attempted, Deleted: Participants reported that t more than once. The reasons underlying such behavior, according to participants, were primarily associated with feeling uncomfortable or unhappy with being lesbian, gay, or bisexual and

25

Deleted: said that they

2	6	

emotional difficulties not associated with school and family / problems (including physical and/or sexual abuse by a primary care provider).

INSERT FIGURE 1

ABOUT HERE

The next objective was to identify whether or not participants' scores differed from those of heterosexual and nonvictimized LGB comparison groups. Consequently, participants' (LGB [V]) scores for Zuckerman and Lubin's (1965) Multiple Affect Adjective Check-List (MAACL) were compared to three control groups: 98 heterosexual adults who were not victimized at school (Het [N-V]); 109 heterosexual adults were victimized at school (Het [V] ; and 116 LGB adults who were not victimized at school (LGB [N-V]) (see Figure 2).

INSERT FIGURE 2

ABOUT HERE

Depression. Using one-way analysis of covariance (ANCOVA) and partialing out total scores for harassment in adulthood and scores from Dohrenwend, Krasnoff, Askenasy, & Dohrenwend's (1978) PERI Life-Events Scale showed that participants in this study scored significantly higher on the depression subscale when

compared to heterosexual undergraduates who were not victimized at school (<u>F</u> [1, 214] = 30.16 <u>p</u> \leq .0001) and also the sample of lesbians, gay men and bisexual men and women (<u>F</u> [1, 201] = 14.08, <u>p</u> \leq .0002). However, no significant difference was found when the mean scores for participants were compared to those of the heterosexual undergraduates victimized at school (<u>F</u> [1, 225] = .15, ns).

Anxiety. Participants' scores for the MAACL subscale for anxiety were compared to the three comparative groups using analysis of covariance (ANCOVA). While mean scores for participants in this study and those of lesbians, gay men and bisexual men and women who were not victimized at school were found to be approaching significance at p = .06 (<u>F</u> [1, 201] = 3.32, <u>ns</u>), participants' scores were found to be significantly higher when compared to those of heterosexual undergraduates not victimized at school (<u>F</u> [1, 214] = 23.49, <u>p</u> \leq .05). When participants' scores were compared to those of the heterosexual undergraduates who reported being victimized at school, the difference was not found to be significant (F [1, 224] .01, ns).

Hostility. Participants' scores were compared to the three other control groups. A series of one-way analyses of covariance (ANCOVAs) found significant differences between the mean scores of participants' and those of heterosexual undergraduates not victimized at school (<u>F</u> [1, 214] = 19.95, <u>p</u> \leq .0001). <u>No</u> significant differences, however, were found when scores were

Deleted: However, no

compared to the sample of lesbians, gay men and bisexual men and women not victimized at school (<u>F</u> [1, 201] = 2.73, <u>ns</u>) and heterosexual undergraduates victimized at school (<u>F</u> [1, 225] = 1.35, ns).

Generally, the results from this comparative analysis suggested that former victims of school-based anti-lesbian, gay and bisexual victimization did not differ significantly from heterosexual victims of peer aggression at school in terms of depression, anxiety, and hostility, although the trend clearly demonstrated that scores on all three inter-related variables were higher for those who had been victimized at school than those who had not.

Post-Traumatic Stress Disorder. Twenty participants (14 gay Deleted: and or bisexual men; 6 lesbian and bisexual women; 17%) were found to meet the criteria for PTSD having experienced at least one Deleted: 6 recollective symptom for a period of no less than six months, together with at least three current and persistent associative features of the disorder and at least two persistent symptoms of Deleted: see increased arousal (Rivers, 2004). In order to gain some insight_ Deleted: 1999b Deleted: -not in Refs, into why only some participants met the criteria for PTSD, a unless that was Rivers 2001, in which case need ref for 2001 comparison was made between those participants who potentially Formatted: Highlight met this criteria (Group 1; n = 20) and those who did not (Group) Deleted: and not others Deleted: e 2; n = 96) on a number of measures incorporated into the second Deleted: for diagnosis of PTSD stage of the study and which were considered sequential to long- Deleted: sequelae of

Deleted: 20

term exposure to violence. Scores for three borderline participants were removed from this analysis.

Table 2 provides summary data from the analyses of variance (ANOVA) and, where the assumptions were met, analyses of covariance (ANCOVA) controlling for positive and negative life events and severity of harassment in adulthood.

As the results illustrated in Table 2 show, scores for depression and personal anti-lesbian, gay, and bisexual victimization ("Self") were significantly higher for participants who met the criteria for PTSD when compared to those who did not. This, therefore, suggests that, similar to Olweus' (1991) longitudinal study, susceptibility to depression may be an index of exposure to violence or harassment in childhood. In terms of personal anti-lesbian, gay, and bisexual victimization, the difference in scores for the subscale "Self" suggest that there may be an underlying unease at being LGB among participants most bisexual affected by their experiences of school, although no other significant differences were found on the RHAI subscales.

INSERT TABLE 2

ABOUT HERE

	Deleted:
Resilience/Recovery Factors: An Exploratory Analysis	Formatted: Font: Bold
	Deleted: . While
Although the above results suggested that depression, self-	Deleted: issues such as
harming behavior $\underline{\prime}$ and PTSD were found among some former victims	

29

Deleted: 3

Deleted: the question arose:

30

of homophobic bullying at school, what other factors might act as buffers against the onset of psychopathology in adulthood?

To answer this question, a number of within-subjects' analyses were undertaken exploring the possible intervening factors that might account for some of the negative outcomes reported both here and in other studies of the long-term effects of violence and trauma. Three hypotheses were considered:

• That the nature of the harassment experienced at school would have an effect upon scores for negative affect, internalized anti-lesbian, gay, and bisexual victimization and post-traumatic stress disorder;

• That experiences of victimization in adulthood would negatively effect recovery from experiences of anti-lesbian, gay, and bisexual victimization in childhood and/or adolescence;

• That the receipt of social support at school would militate against the development of long-term problems.

Exploratory Factor Analysis. To begin with, however, an
exploratory factor analysis was conducted using 14 key variables
(see Table 3). These were assessed for linearity, sampling
adequacy (Kaiser-Meyer-Oklin coefficient = .60), and sphericity
(Bartlett's Test coefficient = 176.43, p < .00001).</pre>

In accordance with Bryman and Cramer's (1997) recommendation, Kaiser's criterion was employed to determine the number of factors to be retained in the analysis (i.e.,

Eigenvalues greater than 1.0 for models with less than 30	
	Deleted: 5
variables). As Table 3 demonstrates, five factors were eventually	1
	Deleted: ,
retained in the analysis as were only those with a factor loading	Deleted: and
exceeding .30, Concomitantly, where items loaded onto more than 1	Deleted: were included
more than one factor, only the highest loadings were considered	
in the interpretation of results.	

As can be seen from Table 3, four items loaded onto the first factor elicited from the analysis: total number of academic qualifications (.738); possessiveness (-.677); employment status (.602); attempted self-harm/suicide as a result of harassment at school (.422).

The second factor to be elicited from the analysis had three items load<u>ed</u>: total number of sexual partners (.665); severity of Deleted:, harassment at school (.788); and severity of harassment in adulthood (.569).

Two items loaded onto the third factor elicited from the analysis: internalized homophobia (.796) and the age of "coming out" (.752).

Number of friends (-.792), negative affect (.743) and post traumatic stress disorder (.414) were the three items loaded ont the fourth factor.

The final factor to be elicited from the analysis had two items load onto it: family support (.659); teacher support (.850).

INSERT TABLE 3

ABOUT HERE

	Differences in the Nature of Bullying/Homophobia at School
	Deleted: on
	and Its Impact. Following from the exploratory factor analysis, a
1	within-subjects comparison was made of participants' scores on a
	range of measures according to the nature of the harassment they
	experienced at school.
	Participants were allocated to one of two groups: those who
	were primarily subjected to direct physical or direct verbal
	intimidation (n = 56; 50 gay or bisexual men and 6 lesbian or $(n = 56; 50 \text{ gay or bisexual men and 6 lesbian or })$
ļ	bisexual women); and those who were primarily subjected to
	indirect methods $(n = 21; 15 \text{ gay or bisexual men and 6 lesbiar or } $
	bisexual women) (see Table 4). The remaining 42 reported being
I	victimized both directly and indirectly equitably. As the
	criteria for analysis of covariance (ANCOVA) were not met for
	this data set, an analysis of effect constancy for life events
	was made. There were no significant differences between the indicated that t
I	groups in terms of experiencing either positive or negative
	recent life events; $\underline{p} > .05$.

INSERT TABLE 4 ABOUT HERE

No significant differences were found between the groups in Deleted: they terms of the average age when participants knew they were Deleted: n lesbian, gay, or bisexual, or in terms of self-harming behavior or suicidal ideation either as a result of being harassed at Deleted: ' school or as a result of "other" reasons Deleted: ' Deleted: in terms of Similarly, with respect to negative affect, mean scores for MAACL subscales were not found to vary significantly between Deleted: In terms of groups in terms of depression, anxiety, and hostility. Regarding relationships and sexual partners, no significant differences were found between the groups in terms of the number of same-sex Deleted: ,

relationships. Scores for the total RHAI and the subscales <u>also</u> were not found to differ significantly between the groups. However, mean scores for susceptibility to PTSD were found to differ significantly (F [1, 72] = 5.17, p < .05).

relationships they had enjoyed or the duration of those

Deleted: also

Bullying at School and Re-victimization in Adulthood. As noted above, the second hypothesis under investigation related to whether or not experiences of victimization in adulthood would negatively affect recovery from experiences of anti-lesbian, gay, and bisexual victimization in childhood and/or adolescence. Overall, 66 participants (48 gay and bisexual men and 18 lesbian and bisexual women (55% of the total sample) reported having been victimized or harassed at some point either at work or at university/college because they were lesbian, gay, or bisexual. The average length of time participants reported being victimized

	Deleted: either at work
in either setting was 1.7 years for men and 1.5 years for women;	or at university/college
the reported duration of such behavior ranged from one month to	Deleted:1.7 years (
	Deleted:) however,
four, years.	Deleted: 1
Following the initial data analysis on no vistimization in	Deleted: 4
Following the initial <u>data</u> analysis on re-victimization in	Deleted: of the data
adulthood, a series of one-way analyses of variance (ANOVAs) <u>was</u>	Deleted: were
carried out comparing the scores of participants who recalled	
experiencing harassment because of their sexual orientation only	
at school (n = 53) with those who also experienced harassment in	Formatted: No underline
	Formatted: No underline
adulthood (n = 64). Participants were compared on measures of $//$	
negative affect, relationship history, internalized homophobia,	Deleted: (
and PTSD (see Table 5). As analysis of covariance was not	
employed, an analysis of effect constancy for life events	
indicated that there were no significant differences between the	
groups in terms of experiencing either positive or negative	
recent life events; \underline{p} > .05). Two observations were removed due	
to missing data.	

INSERT TABLE 5

ABOUT HERE

	Deleted: s
As the data contained within Table 5 indicate, no	
significant results were found linking participants' negative	
affect in adulthood to experiences of re-victimization.	Formatted: Font: Bold
Social Support Mechanisms as Buffers Against Long-Term	
Effects. As previously noted, it was hypothesized that the	

receipt social support while at school may have acted as a buffer against certain long-term outcomes such as PTSD. To assess the degree to which social support might mitigate against adult psychopathology two issues were addressed. Firstly, in line with Naylor and Cowie (1999), it was conjectured that those participants who disclosed their sexual orientation to another while at school were likely to experience much more victimization or harassment by peers than those who did not disclose. Secondly, in line with Hartup and Stevens' (1997) observations, it was <u>expected that those participants with few social support</u> mechanisms when they were at school would be negatively affected by the experiences of anti-lesbian, gay, and bisexual victimization later in life.

In order to determine the degree to which being open had an effect upon various measures including self-acceptance, negative affect, and susceptibility to PTSD, participants were grouped according to the ages at which they disclosed their sexual orientation to another: before the age of 16 years (Group 1: n = 37; 24 men and 13 women); between the ages of 17 and 66 years (Group 2: n = 68; 57 men and 11 women); and those who have never disclosed their sexual orientation (Group 3: n = 14; 11 men and women).

For this analysis, the assumptions underlying the use of ANCOVA were not met entirely (Howell, 1987; Norusis, 1995), and analysis of variance (ANOVA) was used instead followed by post

Deleted: . The three groups consisted of those who disclosed their sexual orientation to another Formatted: No underline Deleted: those who disclosed their sexual

Formatted: No underline

Formatted: No underline

Deleted:

Deleted: see

hoc Sheffé tests. Again, prior to conducting this analysis, <u>a</u> comparison was made between the three groups to determine the effect constancy in terms of experiences of harassment in adulthood and in terms of their exposure to positive and negative life events. One-way analysis of variance indicated that all three groups did not differ significantly in terms of their experiences of harassment in adulthood (<u>F</u> [2, 116] = 0.46, <u>ns</u>), or in terms of their exposure to positive (<u>F</u> [2, 116] = 2.26, <u>ns</u>) or negative (<u>F</u> [2, 116] = 1.89, <u>ns</u>) life events.

Significant differences were found between the groups in terms of the average age when they knew they were lesbian, gay, or bisexual (\underline{F} [2, 96] = 4.89, $\underline{p} \leq .01$) with members of group 1 differing significantly from both groups 2 and 3. No significant differences were found between the groups in terms of the severity of the harassment they experienced at school (\underline{F} [2, 109] = 0.25, <u>ns</u>), or, indeed, in terms of self-harming behavior or suicidal ideation either as a result of that harassment (\underline{F} [2, 116] = 2.10, <u>ns</u>) or as a result of "other" reasons (\underline{F} [2, 110] = 1,52. <u>ns</u>).

In terms of negative affect, mean scores for MAACL subscales were not found to vary significantly among all three groups in terms of depression (<u>F</u> [2, 115] = 0.56, <u>ns</u>), anxiety (<u>F</u> [2, 115] = 0.32, <u>ns</u>) and hostility (<u>F</u> [2, 115] = 1.40, <u>ns</u>). In addition, the total score for negative affect was not found to differ significantly between the groups (<u>F</u> [2, 115] = 0.43, <u>ns</u>).

	Deleted: In terms of
	In examining relationships and sexual partners, significant
I	differences were found between the groups in terms of the number
	of relationships they had enjoyed (F [2, 110] = 4.40, p \leq .05)
	with groups 1 and 2 reporting having enjoyed significantly fewer
	relationships than members of group 3. In terms of duration of
	those relationships, groups 1 and 2 were found to differ
	significantly from group 3 (\underline{F} [2, 85] = 3.88, $\underline{p} < .05$).
1	
l	were found to differ significantly between the groups (F [2, 112]
	= 11.24, <u>p</u> \leq .0001) with members of group 3 displaying
	significantly more indices of homophobia than members of group 1
	or group 2. Similar results were found when considering each of
I	the subscales in turn. For the subscale "Self," group 3 was foun Deleted: were
	to differ significantly from groups 1 and 2 vis-a-vis personal
	comfort at being LGB (F [2, 112] = 5.90, $p < .01$). Concomitant Iy bisexual
	for the subscale "Disclosure," members of group 3 were found to
	be significantly less willing to disclose their sexual
I	orientation to another person than those of groups 1 and 2 (F/[2,
	112] = 20.42, $p \leq .001$). However, no significant differences were
	$[12] = 20.42, p \le .001$. However, no significant differences were
	found among the groups in terms of the attitudes towards other
	LGB persons (subscale "Other"; F [2, 112] = 1.38, ns).
I	Finally, mean scores for susceptibility to PTSD were not

found to differ significantly between the groups (\underline{F} [2, 112] = 0.27, \underline{ns}).

In order to determine the effect of social support upon participants' well-being in adulthood, participants were allocated to one of three groups according to the level of social support they received when they were at school (derived a composite of scores relating to number of friends at school, and whether or not they sought the support/assistance of teachers or member of their family when they were being victimized).

Group 1 consisted of 38 participants (30 gay or bisexual men and 8 lesbian or bisexual women) who indicated that they had not sought support from family or teachers, and perhaps had only one friend at school. Group 2 consisted of 63 participants (49 gay or bisexual men and 14 lesbian or bisexual women) who indicated that they had sought some support either from family members and teachers, and reported having two or three good friends at school. Group 3 consisted of 15 participants (10 gay or bisexual men and 5 lesbian or bisexual women) who indicated that they had sought support from both family members and teachers, and reported have many good friends at school. <u>Three</u>, observations.

The assumptions underlying the use of ANCOVA were not met entirely for this analysis (Howell, 1987; Norusis, 1995). Consequently, one-way analyses of variance (ANOVA) were employed followed by post hoc Sheffé tests. Effect constancy was again assessed when comparison was made between the three groups to determine whether or not members differed significantly in terms

38

of experiences of harassment in adulthood, or in terms of their exposure to positive and negative life events (all: p > .05).

No significant differences were found between the groups in terms of the average age when they knew they were lesbian, gay or bisexual (\underline{F} [2, 94] = 1.1, \underline{ns}), or in terms the age at which they disclosed their sexual orientation to another person (\underline{F} [2, 99] = 2.21, \underline{ns}). Similarly, <u>there were no significant differences amon between</u> the groups in terms of the severity of the harassment they experienced at school (\underline{F} [2, 103] = 0.83, \underline{ns}), or, indeed, in terms of self-harming behavior or suicidal ideation either as a result of being victimized at school (\underline{F} [2, 107] = 0.82. \underline{ns}).

In terms of negative affect, mean scores for MAACL subscales were found to vary significantly among all three groups in terms of depression and hostility, but not for anxiety (<u>F</u> [2, 112] = 2.26, <u>ns</u>). For the depression subscale, significant differences were found between group 1 and groups 2 and 3 (<u>F</u> [2, 111] = 6.25, <u>p < .01</u>). For the subscale hostility, significant differences were found between groups 1 and 3, but not between groups 1 and 2 or groups 2 and 3 (<u>F</u> [2, 112] = 3.27, <u>p < .05</u>). Mean scores for the total MAACL were found to differ significantly between groups with members of group 1 scoring significantly higher than members of group 2 and group 3 (F [2, 112] = 5.35, p < .01).

In terms of relationships and sexual partners, no significant differences were found among the groups in terms of

39

the number of relationships they had enjoyed (\underline{F} [2, 107] = 1.29, ns), or their duration (F [2, 113] = 0.60, ns).

With regards to internalized homophobia, mean scores for the total RHAI were not found to differ significantly between groups (<u>F</u> [2, 109] = 0.10, <u>ns</u>). Similar results were found when considering each of the subscales in turn: "Self" (<u>F</u> [2, 109] = 1.23, <u>ns</u>), "Disclosure" (<u>F</u> [2, 109] = 1.50, <u>ns</u>), and "Other" (<u>F</u> [2, 109] = 0.56, ns).

Scores for PTSD were not found to differ significantly between groups (F [2, 109] = 0.56, ns).

DISCUSSION

Deleted: % In this study, 53 percent of participants reported contemplating self-harm or suicide as a result of harassment at Deleted: % school while 40 percent, said they had attempted at least once, Deleted: % and 30 percent more than once. Although these results suggested that participants were particularly at risk from self-destructive behaviors when they were at school, there were a number of methodological considerations relating to the reliability and Deleted: the fact that validity of these findings. In particular, participants indicate Deleted: also that there were a number of "other" issues occurring in their lives at the time they experienced harassment at school, Deleted: s suggesting that they may have found it difficult to separate out the reasons underpinning their attempts to self-harm or commit suicide. Concordant with the findings of Hershberger and

Deleted: In terms of

D'Augelli (1995) in their study of suicidality and mental health Deleted: lesbian, gay and bisexual among a sample of 194 LGB young people, it may be argued that th combined effects of familial as well as societal anti-lesbian, gay, and bisexual victimization were also likely to have a contributory influence upon participants' predisposition toward Deleted: , self-destructive behaviors. Further, while an episode of Deleted: and harassment may have precipitated an episode of self-destructive Deleted: also behavior, there may have been a number of underlying factors (including internalized anti-lesbian, gay and bisexual Deleted: which may have had an victimization) impacting participants' affective state at the Deleted: upon time, albeit not recalled with any clarity. Deleted: but were Deleted: % Overall, 17 percent (20) of participants met the criteria

for PTSD. Analysis of covariance (partialing out recent lifeevents and victimization in adulthood) indicated that participants who met the criteria for PTSD were also more likely to suffer from depression than their non-PTSD peers. Although only 17% met the criteria for PTSD in this study, it is worth noting that 40 percent, reported the regular occurrence ("often" or "always") of one or more secondary symptoms associated with the disorder. While no evidence was found suggesting a relationship between PTSD and re-victimization in adulthood, the frequency of reports of secondary symptoms was illustrative of the fact that there were a number of participants who were hidden from medical and psychiatric services and yet were living with

41

the effects of experiences of victimization and harassment on a daily basis.

Deleted: terms In consideration of those factors that may militate against Deleted: it is interesting to note adult psychopathology, participants' scores for suicidal that ideation, negative affect, relationship status, and internalized homophobia were not found to differ significantly on the basis of exposure primarily to either direct or indirect aggression at school. However, those who were exposed to indirect methods of victimization achieved higher scores for PTSD than those who were Deleted: and this exposed to direct methods, suggesting that those participants wh Deleted: ed primarily experienced direct aggression would fare better than those who experienced indirect aggression, perhaps because they were better able to retaliate.

In line with King et al.'s (1998) findings, participants who were supported to some degree by friends, family members, or teachers fared better in terms of negative affect than those who Deleted: they were were hidden or recalled receiving little, if any, support when at school. Furthermore, those who had not disclosed their sexual orientation were also found to be more uncomfortable about being Deleted: lesbian, gay or bisexual LGB than those who had disclosed; they, too, expressed greater Deleted: and discomfort at the possibility of disclosing to another person. In terms of the severity of victimization experienced at school, while analysis of variance found no significant differences between the groups, once again the trend suggested that there was supporting evidence linking severity with participants' openness

about their sexual orientation. Similarly, in terms of PTSD, while differences between the groups were not found to be significant, once again, the trend suggested that those who had not disclosed their sexual orientation were more likely to suffer from symptoms associated with PTSD than those who were "open."

The results from this study suggest that despite the nature and severity of the bullying participants experienced at school, many overcame it successfully. While there was some evidence supporting the assertion that lesbian, gay and bisexual former victims of bullying behaviour are prone to depressive tendencies when compared to other groups (heterosexual bullied and non-bullied, and lesbian, gay and bisexual non-bullied), this was only one result from a battery of measures which suggested that there was little evidence of long-term anxiety among participants or, indeed, insecurity within intimate relationships.

Symptoms associated with PTSD was found in 17% (20) of participants who were bullied at school as a consequence of their actual or perceived sexual orientation. Although this suggests that PTSD may not be a factor that affects the majority of former victims of bullying, where it is indicated a number of other health-related factors come into play that require further exploration

This study represents a considerable body of evidence identifying the nature and correlates of homophobia within Formatted: Font: (Default) Courier New, 12 pt

Formatted: Font: (Default)

Formatted: Font: (Default) Courier New, 12 pt

Formatted: Font: (Default) Courier New, 12 pt

Formatted: Left, Line spacing:

Courier New, 12 pt

Double

Formatted: Left, Indent: First line: 1.27 cm, Line spacing: Double

Formatted: Font: (Default) Courier New, 12 pt

Formatted: Font: (Default) Courier New, 12 pt Formatted: Left, Line spacing: Double Formatted: Font: (Default) Courier New, 12 pt

Formatted: Font: (Default) Courier New, 12 pt

Formatted: Font: (Default) Courier New, 12 pt educational institutions. Given some of the positive outcomes found, it is suggested that researchers should begin to focus more intently upon coping strategies and resilience and seek to determine why some former victims of bullying successfully negotiate adulthood while others do not. Similarly, we believe that we should not underestimate the valuable role played by those who support lesbian, gay and bisexual youth and their families in helping them overcome the experiences of violence or harassment in childhood and/or adolescence.

Formatted: Font: (Default) Courier New, 12 pt Formatted: Font: (Default) Courier New, 12 pt Formatted: Font: (Default) Courier New, 12 pt Formatted: Font: (Default) Courier New, 12 pt

IMPLICATIONS

Despite the risk of further harassment through disclosure t a hostile or prejudiced peer, it is better for a young person to find someone to confide in, whether a peer of a family member, than to remain silent about being bullied or socially excluded.

This finding is confirmed by recent research into the

effectiveness of peer support systems in helping young people deal with interpersonal difficulties in their peer group. Peer support interventions recognize that young people themselves have the potential to assume a helpful role in tackling an area of interpersonal difficulty. Peer support systems, whether formal or informal, incorporate the use of basic counselling skills, including active listening, empathy for a person with social or emotional difficulties, a problem-solving stance, and a

Deleted: ¶ To summarize, [HERE YOU NEED TO PROVIDE ONE OR TWO PARAGRAPHS THAT IS CLEARLY WRITTEN THAT SUMMARIZES YOUR OVERALL FINDINGS.]¶ Formatted: Highlight

Formatted: Font: Bold, Italic Formatted: Centered Deleted: ¶ The implication is that, d

Deleted:

Deleted: s

willingness to take a supportive role. The<u>se programs</u> give the peer helpers (or peer educators as they are sometimes called) skills and strategies for helping a troubled peer to find solutions and to seek out confidential information through appropriate help-lines and websites. The non-punitive nature of peer support offers clear and genuine channels of communication amongst those involved. And, where there is regular supervision of peer supporters there is an arena for challenging views that perpetuate prejudice and stereotyping (Cowie, 1998).

In establishing <u>such</u> systems, <u>schools</u> give valuable opportunities for bystanders to act pro-socially in defence of vulnerable peers. Recent thinking tends to the view that in order to break the cycle of violence and aggression in young people it is necessary to adopt a multi-disciplinary approach in which experts share the wealth of information that has been built up over the last twenty years. It is also widely believed that this knowledge should be shared amongst professionals in order to inform policy makers and to influence public opinion through the media.

For any school to become safer from violence and aggression, educators must ensure that the way in which relationships are managed does not generate an environment that promotes rather than discourages aggression. School staff must become aware of the psychological processes that underlie aggression, consider their ways of relating to the young people in their charge and to

Deleted:

Deleted: a

Deleted:

Deleted: like the ones described above

Deleted: v

45

Deleted: own

one another, and reflect on the messages that they are putting across in their everyday interactions. Individual teachers who are concerned with the pastoral systems in the school are also recommended to learn techniques that reduce homophobic responses in their pupils. Teaching methods that emphasise cooperative values are especially valuable in facilitating pro-social values amongst the whole school community.

The impact of school and teachers may be considerably less with regard to internalized homophobia. In this study, those who received little support at school were not found to differ significantly from those who received some or a great deal of support. Similarly, while PTSD total scores for those who received no support while they were at school were slightly higher than those who received some support or, indeed, those who received considerable support, again the differences were not found to be significant at p = .05.

Thus, while one should not discount the impact early argued that victimization had upon the development of the lesbians, gay men, and bisexual men and women who participated in this study, it is only through an appreciation of other external factors occurring in the lives of individuals, that it may be possible to gain some sense of the relative impact of this particular variable upon participants' development.

REFERENCES

46

- American Psychiatric Association (1994). *Diagnostic and statistical manual of mental disorders* (4th ed.). Washington, DC: Author.
- Aurand, S., Adessa, R., & Bush, C. (1985). Violence and discrimination against Philadelphia lesbian and gay people. Unpublished Report: Philadelphia Lesbian and Gay Task Force. Berrill, K. (1992). Anti-gay violence and victimization in the United States: an overview. In G. Herek & K. Berrill (Eds.),

Hate crimes: Confronting violence against lesbians and gay men (pp. 19-45). Newbury Park, CA: Sage.

- Boulton, M., Trueman, M., Chau, C., Whitehand, C., & Amatya, K. (1999) Concurrent and longitudinal links between friendship and peer victimization: Implications for befriending interventions. *Journal of Adolescence*, 22, 461-466.
- Bryman A., & Cramer, D. (1996). *Quantitative data analysis with* SPSS for Windows: A guide for social scientists. London: Routledge.

Court of Appeal England and Wales (2002). Bradford-Smart versus West-Sussex County Council 23 January, 2002. Retrieved 23 November, 2005 from http://www.ipsofactoj.com/international/ 2003/Part05/int2003(5)-008.htm

Cowie, H. (1998). Perspectives of teachers and pupils on the experience of peer support against bullying. *Educational* Research and Evaluation, 4, 108-125.

Formatted: Indent: Left: 0 cm, Hanging: 0.5 cm, Right: -1.26 cm, Line spacing:

Field Code Changed

Cowie, H. & Hutson, N. (2005) Peer Support: a Strategy to Help	Formatted: Font: (Default) Courier New, 12 pt
Bystanders Challenge School Bullying, Special issue:	
Bystander Behaviour and Bullying, Pastoral Care in Education,	
23, 22, 40-44 Edited by Ken Rigby and Colleen McLaughlin	
Cowie, H., Naylor, P., Talamelli, L., Chauhan, P. & Smith, P. K.	Formatted: Font: (Default) Courier New
(2002) Knowledge, use of and attitudes towards peer support,	
Journal of Adolescence, 25, 5, 453-467.	

- Cowie, H., & Rivers, I. (2000). Going against the grain: Supporting lesbian, gay and bisexual clients as they come out. British Journal of Guidance and Counselling, 28, 503-513. Dohrenwend, B., Krasnoff, L., Askenasy, A. & Dohrenwend, B. (1978). Exemplification of a method of scaling life-events: The
 - PERI Life Events Scale. Journal of Health and Social Behavior, 19, 205-229.
- Fricke, A. (1981). Confessions of a rock lobster. Boston, MA: Alyson
- Gross, L., Aurand S., & Adessa, R. (1988). Violence and discrimination against lesbian and gay people in Philadelphia and the Commonwealth of Pennsylvania. Unpublished Report: Philadelphia Lesbian and Gay Task Force.
- Hartup, W., & Stevens, N. (1997). Friendship and adaptation in the life course. Psychological Bulletin, 121, 355-370.

48

—

- Hawker, D. (1997). Socioemotional maladjustment among cictims of different forms of peer aggression. Unpublished Ph.D. Thesis: Keele University.
- Hershberger, S., & D'Augelli, A. (1995). The impact of victimization on the mental health and suicidality of lesbian, gay, and bisexual youths. *Developmental Psychology*, 31, 65-74. Howell, D. (1987). *Statistical methods for psychology*. Boston,

MA: PWS Kent.

- King, L., King, D. Fairbank, J., Keane, T., & Adams, G. (1998). Resilience-recovery factors in post-traumatic stress disorder among female and male Vietnam veterans: Hardiness, postwar social support and additional stressful life events. Journal of Personality and Social Psychology, 74, 420-434.
- Kovacs, M., & Devlin, B. (1998). Internalizing disorders in childhood. Journal of Child Psychology and Psychiatry, 39, 47-63.
- Kurdek, L. (1994). The nature and correlates of relationship quality in gay, lesbian, and heterosexual cohabiting couples. In B. Greene & G. Herek (Eds.), Lesbian and gay psychology: Theory, research and clinical applications (pp. 133-155). Thousand Oaks, CA: Sage.

Formatted: Spanish (Argentina)

Menesini, E., Eslea, M., Smith, P., Genta, M., Gianetti, E., Fonzi, A., & Constabile, A. (1997). Cross-national comparisons of children's attitudes towards bully/victim problems in schools. Aggressive Behavior, 23, 245-257.

- Muehrer, P. (1995). Suicide and sexual orientation: A critical summary of recent research and direction for future research. Suicide and Life Threatening Behavior, 25, 72-81.
- Naylor, P., & Cowie, H. (1999). The effectiveness of peer support systems in challenging school bullying: The perspectives and experiences of teachers and pupils. *Journal of Adolescence*, 22, 1-13.
- Norusis, M. (1995). SPSS 6.1: Guide to data analysis. Englewood Cliffs, NJ: Prentice-Hall.
- Nungesser, L. (1983). Homosexual acts, actors and identities. New York: Praeger.
- Olweus, D. (1991). Bully/victim problems among schoolchildren: Basic facts and effects of a school based intervention program. In D. Pepler & K. Rubin (Eds.), *The Development and Treatment* of Childhood Aggression (pp. 411-448). Hillsdale, NJ: Erlbaum.
- Olweus, D. (1993). Victimization by peers: Antecedents and longterm outcomes. In K. Rubin & J. Asendorf (Eds.), *Social withdrawal, inhibition and shyness* (pp. 315-341). Hillsdale, NJ: Erlbaum.
- Olweus, D. (1994). Annotation: Bullying at school, basic facts and effects of a school based intervention program. *Journal of Child Psychology and Psychiatry*, 35, 1171-1190.
- Olweus, D. (1997). Aggression and peer acceptance in adolescent boys: Two short-term longitudinal studies of ratings. *Child Development*, 48, 1301-1313.

- Perry, D., Kusel, S., & Perry, I. (1988). Victims of peer aggression. *Developmental Psychology*, 24, 807-814.
- Pilkington, N., & D'Augelli, A. (1995). Victimization of lesbian, gay and bisexual youth in community settings, Journal of Community Psychology, 23, 33-56.
- Remafedi, G. (1987). Male homosexuality: The adolescent's perspective. *Pediatrics*, 79, 326-330.
- Rivers, I. (1997). Lesbian, gay and bisexual development: Theory research and social issues. *Journal of Community and Applied Social Psychology*, 7, 329-343.
- Rivers, I. (1999<u>a</u>). The psycho-social correlates and long-term implications of bullying at school for lesbians, gay men and bisexual men and women. Unpublished Ph.D. Thesis: Roehampton Institute London.
- Rivers, I. (2001). Retrospective reports of school bullying: Recall stability and its implications for research. British Journal of Developmental Psychology, 19, 129-142.
- Rivers, I. (2004). Recollections of homophobia at school and their long-term implications for lesbians, gay men and bisexuals. Crisis: Journal of Crisis Intervention and Suicide Prevention, 25, 169-175.
- Rivers, I., & Carragher, D.J. (2003).Social-developmental factor Deleted: affecting lesbian and gay youth: A review of cross-national research findings. Children and Society, 17, 374-385.
- Rivers, I., & D'Augelli, A. (2001). The victimization of lesbian, gay, and bisexual youths: Implications for intervention. In A.

Formatted: Indent: Left: 0 cm, Hanging: 0.63 cm

Formatted: Font: (Default)

Formatted: Indent: Left: 0 cm, Hanging: 0.63 cm, Line

Formatted: Font: (Default)

Courier New, 12 pt

spacing: 1.5 lines

Courier New, 12 pt

D'Augelli & C. Patterson (Eds.), Lesbian, Gay and Bisexual Identities and Youth: Psychological Perspectives (pp. 199-223). New York: Oxford University Press.

- Rivers, I., & Duncan, N. (2002). Understanding homophobic bullying in schools: Building a safe educational environment for all pupils. Youth and Policy, 75, 30-41.
- Rivers, I., & Smith, P. (1994). Types of bullying behavior and their correlates. Aggressive Behavior, 20, 359-368.
- Rutter, M. (1989). Pathways for childhood to adult life. Journal of Child Psychology and Psychiatry, 30, 23-51.
- Rutter, M. (1996). Transitions and turning points in developmental psychopathology: As applied to the age span between childhood and mid-adulthood. International Journal of Behavioral Development, 19, 603-626.
- Sears, J. (1991). Growing up gay in the South: Race, gender, and journeys of the spirit. Binghampton, NY: Haworth Press.
- Sharp, S., & Smith, P. (Eds.) (1994). Tackling bullying in your school: A practical handbook for teachers. London: Routledge.
- Smith, P., & Sharp, S. (Eds.) (1994). School bullying: Insights

and perspectives. London: Routledge.

Formatted: Font: (Default) Courier New

Smith, P.K., Talamelli, L., Cowie, H., Naylor, P. & Chauhan, P. (2004). Profiles of non-victims, escaped victims, continuing victims and new victims of school bullying. British Journal of Educational Psychology, 74, 565-581.

- Shidlo, A. (1994). Internalized homophobia: Conceptual and empirical issues in measurement. In B. Greene & G. Herek (Eds.), Lesbian and gay psychology: Theory, research and clinical applications (pp. 176-205). Thousand Oaks, CA: Sage. Smith, P., Morita, Y., Junger-Tas, J., Olweus, D., Catalano, R., & Slee, P. (1999). The nature of school bullying: A crossnational perspective. London: Routledge.
- Jolor, A., & Malbi, J. (1965, April). The stability of schizophrenic affect and values. Paper presented at the Eastern Psychological Association Conference, Atlantic City, NJ.
- Trenchard, L. (1984). Talking about young lesbians. London: London Gay Teenage Group.
- Trenchard, L., & Warren, H. (1984). Something to tell you. London: London Gay Teenage Group.
- Walton, G. (2004). Bullying and homophobia in Canadian schools: The politics of policies, programs, and educational leadership. Journal of Gay and Lesbian Issues in Education, 1, 21-36.
 Deleted: (4)
- Warren (1984). Talking about school. London: London Gay Teenage Group.
- Whitney, I., & Smith, P. (1993). A survey of the nature and extent of bully/victim problems in junior/middle and secondary schools. *Educational Research*, 35, 3-25.
- Wyatt, G., Guthrie, D., & Notgrass, C. (1992). Differential effects of women's child sexual abuse and subsequent sexual

53

Deleted: Talamelli, L., Smith, P. K., Cowie, H., Naylor, P., & Chauhan, P. (submitted) How pupils cope with bullying: a longitudinal study of successful and unsuccessful and unsuccessful outcomes. [EN: NEED UPDATED REFERENCE ON THIS OR AT LEAST TO WHAT JOURNAL THIS IS UNDER REVIEW.]¶

Deleted: [NEED ISSUE NUMBER] revictimization. Journal of Consulting and Clinical Psychology, 60, 167-173.

- Zuckerman, M., & Lubin, B. (1965). Manual for the multiple affect adjective check-list. San Diego, CA: EdITS.
- Zuckerman, M., Lubin, B., Vogel, L., & Valerius, E. (1964). Measurement of experimentally induced affects. Journal of Consulting Psychology, 28, 418-425.

Types of Behavior	GB&T	' Men	L&B	Women	Total i	n Study
n =	151	(%)	39	(%)	190	(%)
I was called names	129	(85)	27	(69)	156	(82)
I was teased	88	(58)	22	(56)	110	(58)
I was hit or kicked	102	(68)	12	(31)	114	(60)
I became frightened when a particular person looked in my direction	82	(54)	17	(44)	99	(52)
No one would speak to me	36	(24)	16	(41)	52	(27)
Rumors were spread about me	86	(57)	26	(67)	112	(59)
I was ridiculed in front of others	113	(75)	21	(54)	134	(71)
I was sexually assaulted	19	(13)	2	(5)	21	(11)
They took my belongings	71	(47)	12	(31)	93	(49)
Other	53	(35)	10	(26)	63	(33)

TABLE 1: Types of Bullying/Homophobic Behaviour Experienced by Participants at School

Note: GB&T Men (Gay, Bisexual and Transgendered) L&B Women (Lesbian and Bisexual)

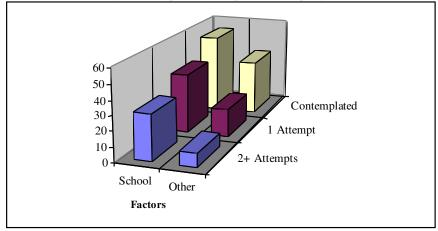


FIGURE 1: Percentage of Participants Contemplating/Attempting Self-Harm or Suicide

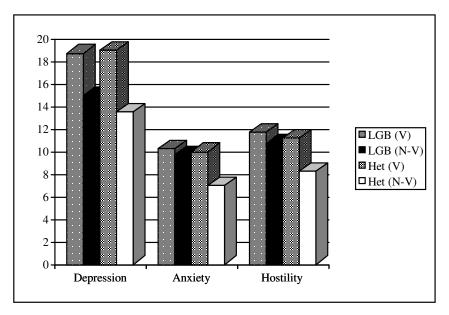


FIGURE 2: Mean Scores for Measures of Negative Affect: Victimized and Non-Victimized Groups (MAACL - Zuckerman and Lubin, 1965)

	Gro	oup Mean	ANOVA	ANCOVA
Age know lesbian/gay/ bisexual	1 (n = 20) 2 (n = 96)	13.4 12.9	0.17	
Age of 'coming out'	1 2	16.4 18.9	2.49	
Negative affect (MAAC	CL) - Zuckern	an and Lubin (1	1965)	
- Depression	1 2	22.6 17.8	6.26*	6.28*
- Anxiety	1 2	10.6 9.2	1.54	
- Hostility	1 2	12.4 11.3	0.84	
Number of same-sex relationships	1 2	4.0 4.2	0.05	
Duration of same-sex relationships	1 2	3.3 3.8	1.01	
Internalized homophobi	ia (RHAI) - S	hidlo (1994)		
- Self	1 2	34.0 28.6	5.02*	4.74*
- Disclosure	1 2	34.0 30.4	2.23	
- Other	1 2	16.1 15.8	0.04	
- Total	1 2	81.3 75.0	1.30	

TABLE 2: Comparison of PTSD Groups on Associated Measures of Negative Affect,

 Internalized Homophobia and Relationship Status

Note: * $p \le .05$, ** $p \le .001$

Items	Factor 1	Factor 2	Factor 3	Factor 4	Factor 5
Total number of academic qualifications	.738				.332*
Received support from family when bullied			.318*		.659
at school					
Received support from teachers when bullied					.850
at school					
Possessiveness	677				
Employment status	.602				
Number of friends at school				792	
Negative affect (MAACL total score)				.743	
Internalized homophobia (RHAI)			.796		
Age 'came out'			.752		
PTSD total score	303*	.348*		.414	
Total number of same-sex partners (causal and long-term)		.665			
Attempted self-harm suicide as a result of bullying at school	.442	375*			333*
Severity of school bullying		.788			
Severity of adult bullying	-314*	.569			

TABLE 3: Bullying/Homophobia and Its Correlates: Factor Analysis of the Relationships Between Key Variables

Note: * Factor loadings not considered in the interpretation of results

	Direct	Indirect	Significance
n =	56	21	
Age know lesbian/gay/bisexual	13.4	11.8	ns
Age of 'coming out'	18.8	17.5	ns
Self-harm/suicide and harassment	1.0	1.4	ns
Self-harm/suicide and other reasons	0.3	0.9	ns
Negative affect (MAACL) - Zuckerma	n and Lubin (1965)	
- Depression	17.8	20.4	ns
- Anxiety	9.2	10.4	ns
- Hostility	11.4	12.0	ns
- Total	38.3	42.8	ns
Number of relationships	4.6	4.3	ns
Duration of same-sex relationships	3.7	3.3	ns
Internalized homophobia (RHAI) - Shi	idlo (1994)		
- Self	30.4	29.5	ns
- Disclosure	30.2	31.1	ns
- Other	16.1	14.9	ns
- Total	76.8	72.1	ns
Post-traumatic stress disorder - Rivers	(1999)		
- total score	76.8	89.2	.05

TABLE 4: Direct and Indirect Aggression and Their Psycho-Social Correlates: Mean Scores

	School	Adulthood	Significance
n =	53	66	
Negative affect (MAACL)	- Zuckerman and L	ubin (1965)	
- Depression	18.7	18.7	ns
- Anxiety	9.1	9.8	ns
- Hostility	11.4	11.6	ns
- Total	39.7	40.1	ns
Number of relationships	4.7	3.7	ns
Duration of relationships	4.0	3.4	ns
Internalized homophobia (F	RHAI) - Shidlo (19	94)	
- Self	30.4	28.6	ns
- Disclosure	31.8	30.9	ns
- Other	16.0	15.8	ns
- Total	77.2	74.5	ns
Post-traumatic stress disord	er - Rivers (1999)		
- total score	79.3	75.3	ns

TABLE 5: Bullying/homophobia at School and Revictimization in Adulthood: Mean Scores

Page 2: [1] DeletedIan Rivers10/10/2008 10:27:00irector of the UK Observatory for the Promotion of Non-Violence www.ukobservatory.com and has authored over 100books, articles and chapters on child development with aparticular focus on issues around the emotional health andwell-being of young people.